


EBVERNED DY An Avnet Company **ESSENTIAL GUIDE TO BRUSHED MOTOR CONTROLLERS/DRIVERS**



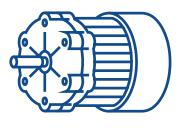
Introduction

Brushed motors are one of several types of DC motors used in a wide range of electrical and electronic products. While the motor specifications are important, it is the electronic control circuitry that is the secret to achieving the desired performance. This white paper addresses the brushed motor control function and introduces an integrated circuit (IC) that can provide the desired control for many common applications.

Introduction to Brushed Motors

Motors are everywhere. Stop a minute and think about all the motors in your home, office, and car. Dig deep and list as many as you can. Probably more than you thought. And if you are reading this white paper, chances are that you are working on a motor project.

When choosing a small motor for use in an industrial, business, or consumer product, the first design decision is the type of motor. Of course, the two main categories are AC and DC motors.



If the power source is DC, you have three basic categories of DC motor from which to choose: brushed, brushless (BLDC), and stepper motors. These create a shaft rotation produced by the interaction of a permanent magnet and an electromagnet. The method of applying and controlling the power to the motor determines the choice for a given application.

Brushed motors and their control – and the way their rotational speed and direction can be controlled electronically – are the subjects of this paper.

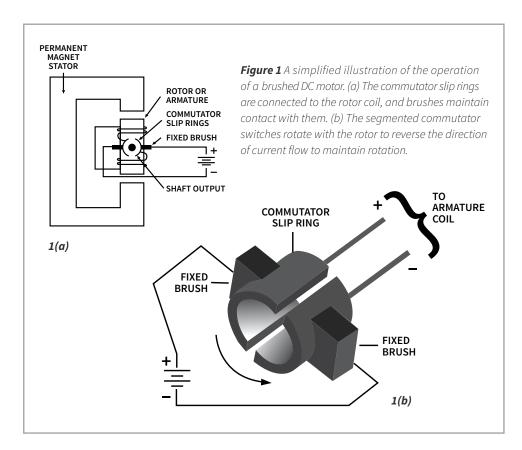
Brushed Motor Operation

Brushed DC motors are available in several forms. The smaller motors are sometimes called fractional horsepower motors since their maximum output is usually ³/₄ horsepower (hp) or less.

One version is made up of a permanent magnet (PM) stator, a wound rotor called an armature, and a commutator. Another more powerful (> 3⁄4 hp) version consists of a wound electrical stator that can create a stronger magnetic field, a wound rotor or armature, and the commutator. The PM motors are usually smaller while the wound-field motors are larger and more powerful. In all cases, the magnetic field produced by the armature interacts with the fixed magnetic field of the stator to produce shaft rotation. **The Fundamentals**. As a refresher, here is an introduction to brushed motor operation. *Fig. 1a* shows a greatly simplified concept of a PM DC motor. The stator is a permanent magnet with fixed magnetic poles. Centered between the stator poles is the rotor or armature. The armature is an electromagnet that is energized by the external DC power source.

Applying voltage to the armature produces a magnetic field of a specific magnetic orientation. Remember, like magnetic poles repel one another while unlike magnetic poles attract. The armature reacts to the magnetic field of the PM stator and rotation begins. When the rotor gets aligned vertically with the stator, the rotation slows. To maintain rotation, the direction of current flow in the rotor must be periodically changed as it rotates. This keeps the magnetic fields attracting and opposing one another such to maintain rotation.

This process of repeatedly reversing current in the rotor every 180 degrees is solved by connecting the DC voltage to the rotor by way of a rotating switch called a commutator. It does this through slip rings and brushes that contact the commutator (*Fig. 1b*). The switching action repeatedly reverses the magnetic polarity in the rotor and keeps the shaft turning in one direction.





One key difference between smaller fractional horsepower and the larger more powerful motors is the stator. All brushed motor operation is based on this concept. One key difference between smaller fractional horsepower and the larger more powerful motors is the stator. Large motors have an electromagnetic stator. The stator field is produced by a coil winding on a magnetic core that forms the poles. It is powered by the same DC voltage applied to the armature. Two common connections are shown in *Fig. 2*.

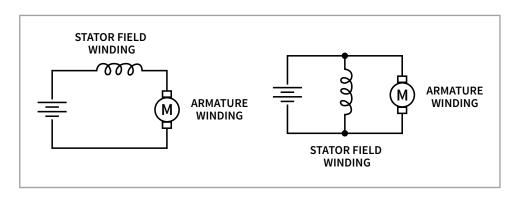
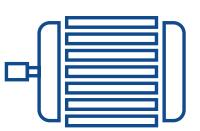


Figure 2 Larger brushed motors use an electromagnetic field powered by the DC input. Two common arrangements are the series-wound motor (left) and the shunt-wound motor (right).



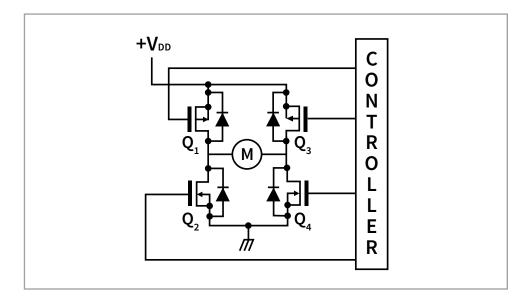
Motor Characteristics. There are two characteristics of the DC motor that are paramount. First, the direction of rotation depends upon the polarity of the applied DC voltage. Reversing the direction of current flow through the rotor reverses the direction of the shaft rotation.

Second, the speed of the motor is proportional to the amount of DC applied to the rotor. The higher the current in the rotor, the stronger the magnetic field and more rapid the rotation. Brushed DC motors are high-speed devices with rotation speeds from several thousand revolutions per minute (rpm) to over 25,000 rpm. And if low speed is a desired trait, a gear motor can be used. Gear motors are brushed DC motors with a set of gears attached to the shaft to reduce the speed to a value required by the application.

The two main control functions to be applied to a DC motor are speed and direction. Electronic circuits readily address these functions.

Directional Control with an H-Bridge

Not all applications require a reversal of shaft rotation. But those that do could use a manual switch to change directions. However, in most cases an electronic solution is preferred. Changing the direction of rotation of the motor shaft is generally achieved by simply reversing the current direction in the motor coils. One superior method of reversing the current in a motor is to use an H-bridge. This is a bridge circuit made with semiconductor (MOSFET) switches arranged in an H configuration (*Fig. 3*).





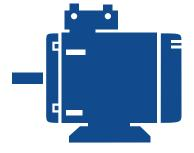
The bridge is made up of MOSFET switches. DC voltage V_{DD} is applied to the bridge as shown. The motor (M) is connected across the bridge. Control logic is used to turn the MOSFETs off or on. If Q_1 and Q_4 are turned on, electron current flow will be through Q_4 , then the motor from right to left and through Q_1 . Q_2 and Q_3 are off at this time.

To reverse the current flow through the motor, Q_1 and Q_4 are turned off and Q_2 and Q_3 are turned on by the controller. Electron flow is then through Q_2 , the motor from left to right and Q_3 .

While the H-bridge is mainly used to control motor direction of rotation, it can be used for other functions. Pulse width modulation (PWM) pulses may be applied to the MOSFETs via the controller for speed control.

Speed Variation with PWM

The rotational speed of a brushed motor is proportional to the amount of DC voltage applied. As it turns out, that DC does not have to be continuous. It can just be an average voltage. With that being the case, PWM has become the standard method of controlling the speed of a DC motor.

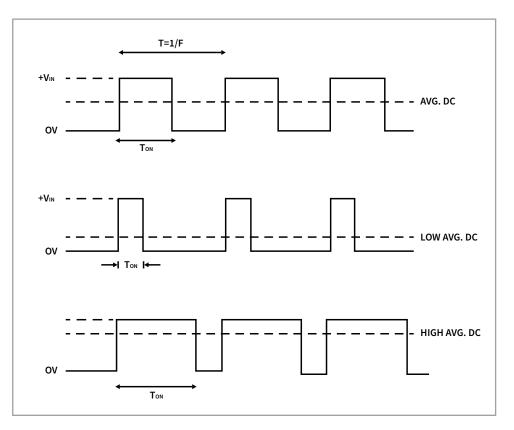


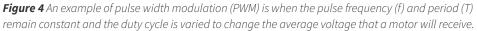
PWM is a method of generating rectangular pulses at a fixed frequency but providing a way to change the duty cycle of the pulses. The duty cycle (D) is the ratio of the pulse ON time (Ton) to the period of the pulses (T). This fraction is often multiplied by 100 and expressed as a percentage.

$$D = T_{ON}/7$$

T = 1/f

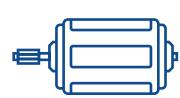
Fig. 4 illustrates the PWM concept. The pulses are applied to the motor, but what the motor sees and reacts to is the average voltage. With narrow pulses, the average is low, so speed is lower. Wider pulses produce a higher average voltage and a faster speed.





Assume the input voltage VIN is 12 volts. With a 50% duty cycle, the average voltage seen by the motor is 6 volts.

The source of the PWM signals varies with the application. Many embedded microcontrollers have a PWM output capability. It can be programmed to give the desired speed control. Special PWM controller ICs are also available.



The rotational speed of a brushed motor is proportional to the amount of DC voltage applied. As it turns out, that DC does not have to be continuous. If both motor speed and directional control are required, the PWM signal can be applied to the H-bridge. With the direction selected, the active transistors can be switched off and on accordingly to control the speed.

An H-Bridge Driver

An available driver IC for brushed motor use is the Toshiba TC78H653FTG, dual H-bridge driver (*Fig. 5*). This MOSFET driver targets low-voltage applications such as battery-operated and mobile devices. Some examples are cameras, printers, electronic locks, smart meters, and toys. The part can also be supported by USB power.

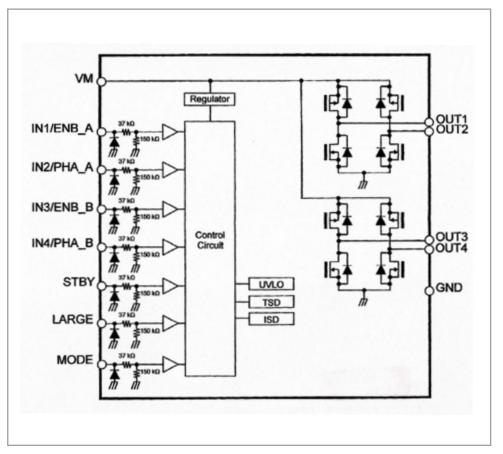


Figure 5 A general block diagram of Toshiba TC78H653FTG, dual H-bridge IC for motor control.

Previously adopted drivers used bipolar transistors. This latest chip uses MOSFETs to deliver low voltage (1.8V) and high current (4A). The very low "on" resistance of the MOSFETs improves motor torque since more voltage gets to the motor and greatly minimizes losses and heat dissipation. This chip contains two MOSFET




H-Bridge drivers and is capable of driving two brushed motors or a single two-phase stepper motor. Some highlights of this IC include:

- DC operating voltage range: 1.8 to 7.5V
- Output current: 2A per channel
- Output ON resistance: 0.11 ohms (typ.)
- Available protection modes: thermal shutdown (TSD), over-current detection (ISD), and under-voltage lockout (UVLO)
- Selectable modes: Forward, Reverse, Stop, and Brake
- Can be used with brushed DC or stepper motors
- Package: P-VQFN16 (3 mm x 3 mm)

For more details, download the data sheet and application note.

Toshiba features about 180 DC motor driver products in its portfolio – of which over 40 are for brushed motors. For more information on its products, visit the **website**.



EBV EUROPEAN HEADQUARTERS

EBV Elektronik GmbH & Co. KG I DE-85586 Poing | Im Technologiepark 2-8 | Phone: +49 8121 774 0 | www.ebv.com

EBV REGIONAL OFFICES | Status October 2019

AUSTRIA

1120 Wien Grünbergstraße 15 / Stiege 1 Phone: +43 1 89152 0 Fax: +43 1 89152 30

BELGIUM 1831 Diegem De Kleetlaan 3 Phone: +32 2 716001 0 Fax: +32 2 72081 52

 BULGARIA

 1505 Sofia

 48 Sithyakovo Blvd., Serdika

 offices, 10th floor, Unit 1006

 Phone: +359 2 9264 337

 Fax: +359 2 9264 133

CZECH REPUBLIC 18600 Prague Amazon Court, Karolinska 661/4 Phone: +420 2 34091 011 Fax: +420 2 34091 010

DENMARK 8230 Åbyhøj Ved Lunden 10-12, 1. sal Phone: +45 8 6250 466 Fax: +45 8 6250 660

ESTONIA 10414 Tallinn Niine 11 Phone: +372 62 5799 0 Fax: +372 62 5799 5

FINLAND 02240 Espoo Pihatörmä 1 a Phone: +358 9 2705279 0 Fax: +358 9 27095498

90100 Oulu Nahkatehtaankatu 2 Phone: +358 8 4152627 0 Fax: +358 8 4152627 5

 FRANCE
 92160 Antony Cedex (Paris)

 2-6 Place Du General De Gaulle - CS70046
 CS70046

 Phone: +33 1 409630 00
 Fax: +33 1 409630 30

 35510 Cesson Sévigné (Rennes)

 35, av. des Peupliers

 Phone: +33 2 998300 51

 Fax: +33 2 998300 60

67400 Illkirch Graffenstaden 35 Rue Gruninger Phone: +33 3 904005 92 Fax: +33 3 886511 25

31500 Toulouse 8 chemin de la terrasse Parc de la plaine Phone: +33 5 610084 61 Fax: +33 5 610084 74

69693 Venissieux (Lyon) Parc Club du Moulin à Vent 33, Av. du Dr. Georges Lévy Phone: +33 4 727802 78 Fax: +33 4 780080 81

 GERMANY

 85609 Aschheim-Dornach

 Einsteinring 1

 Phone: +49 89 388 882 0

 Fax: +49 89 388 882 020

10587 Berlin Englische Straße 28 Phone: +49 30 747005 0 Fax: +49 30 747005 55 30938 Burgwedel Burgdorfer Straße 2 Phone: +49 5139 8087 0 Fax: +49 5139 8087 70

59439 Holzwickede Wilhelmstraße 1 Phone: +49 2301 94390 0 Fax: +49 2301 94390 30

41564 Kaarst An der Gümpgesbrücke 7 Phone: +49 2131 9677 0 Fax: +49 2131 9677 30

71229 Leonberg Neue Ramtelstraße 4 Phone: +49 7152 3009 0 Fax: +49 7152 759 58

90471 Nürnberg Lina-Ammon-Straße 19B Phone: +49 911 817669 0 Fax: +49 911 817669 20

04435 Schkeuditz Frankfurter Straße 2 Phone: +49 34204 4511 0 Fax: +49 34204 4511 99

78048 VS-Villingen Marie-Curie-Straße 14 Phone: +49 7721 99857 0 Fax: +49 7721 99857 70

65205 Wiesbaden Borsigstraße 36 Phone: +49 6122 8088 0 Fax: +49 6122 8088 99

HUNGARY 1117 Budapest Budafoki út 91-93, West Irodahaz Phone: +36 1 43672 29 Fax: +36 1 43672 20

 IRELAND

 Dublin 12

 Calmount Business Park

 Unit 7, Block C

 Phone: +353 1 40978 02

 Fax: +353 1 45685 44

ISRAEL 4581500 Bnei Dror Tirosh 1 Phone: +972 9 77802 60 Eax: +972 3 76011 15

ITALY 20095 Cusano Milanino (MI) Via Alessandro Manzoni, 44 Phone: +39 02 660962 90

50019 Sesto Fiorentino (FI) Via Lucchese, 84/B Phone: +39 05 543693 07 Fax: +39 05 542652 40

Fax: +39 02 660170 20

41126 Modena (MO) Via Scaglia Est, 33 Phone: +39 059 292 4211 Fax: +39 059 292 9486

00139 Roma (RM) Via de Settebagni, 390 Phone: +39 06 4063 665/789 Fax: +39 06 4063 777 35030 Sarmeola di Rubano (PD) Piazza Adelaide Lonigo, 8/11 Phone: +39 049 89747 01 Fax: +39 049 89747 26

10144 Torino (TO) Via Treviso, 16 Phone: +39 011 26256 90 Fax: +39 011 26256 91

 NETHERLANDS

 3606 AK Maarssenbroek

 Planetenbaan 116

 Phone: +31 346 5830 10

 Fax: +31 346 5830 25

NORWAY 3440 Røyken Kleiverveien 35 Phone: +47 22 67 17 80 Fax: +47 22 67 17 89

POLAND 80-838 Gdansk Targ Rybny 11/12

Phone: +48 58 30781 00 P02-676 Warszawa Postepu 14

50-062 Wroclaw Pl. Solny 16 Phone: +48 71 34229 44 Fax: +48 71 34229 10

PORTUGAL

4400-676 Vila Nova de Gaia Unipessoal LDA / Edificio Tower Plaza Rotunda Eng. Edgar Cardoso, 23 - 14°G Phone: +351 22 092026 0 Fax: +351 22 092026 1

ROMANIA

020334 Bucharest 4C Gara Herastrau Street Building B, 2nd Floor - 2nd District Phone: +40 21 52816 12 Fax: +40 21 52816 01

RUSSIA

620028 Ekaterinburg Tatischeva Street 49A Phone: +7 343 31140 4 Fax: +7 343 31140 46

127486 Moscow Korovinskoye Shosse 10, Build 2, Off. 28 Phone: +7 495 730317 0 Fax: +7 495 730317 1

197374 St. Petersburg Atlantic City, Savushkina str 126, lit B, premises59-H, office 17-2 Phone: +7 812 635706 3 Fax: +7 812 635706 4

 SERBIA

 11070 Novi Beograd

 Milentija Popovica 5B

 Phone: +381 11 40499 01

 Fax:
 +381 11 40499 00

SLOVAKIA 82109 Bratislava Turčianska 2 Green Point Office: Phone: +421 2 3211114 1 Fax: +421 2 3211114 0

 SLOVENIA

 1000 Ljubljana

 Dunajska cesta 167

 Phone: +386 1 5609 778

 Fax: +386 1 5609 877

SOUTH AFRICA

7700 Rondebosch, Cape Town Belmont Office Park, Belmont Road 1st Floor, Unit 0030 Phone: +27 21 402194 0 Fax: +27 21 4196256

3629 Westville Forest Square,11 Derby Place Suite 4, Bauhinia Building Phone: +27 31 27926 00 Fax: +27 31 27926 24

2128 Rivonia, Sandton Johannesburg 33 Riley Road Pinewood Office Park Building 13, Ground Floor Phone: +27 11 23619 00 Fax: +27 11 23619 13

SPAIN

08014 Barcelona c/Tarragona 149 - 157 Planta 19 1° Phone: +34 93 47332 00 Fax: +34 93 47363 89

39005 Santander (Cantabria) Racing n° 5 bajo Phone: +34 94 22367 55 Phone: +34 94 23745 81

28760 Tres Cantos (Madrid) c/Ronda de Poniente 14 - 2ª planta Phone: +34 91 80432 56 Fax: +34 91 80441 03

SWEDEN

Isafjordsgatan 32B, Floor 6 Phone: +46 859 47023 0 Fax: +46 859 47023 1

SWITZERLAND

8953 Dietikon Bernstrasse 394 Phone: +41 44 74561 61 Fax: +41 44 74561 00

TURKEY 06520 Ankara Armada Is Merkezi Eskisehir Yolu No: 6, Kat: 14 Ofis No: 1406, Sogutozu Phone: +90 312 2956 361

Fax: +90 216 528831

34774 Ümraniye / Istanbul Tatlısu Mahallesi Pakdil Sokak 7 Phone: +90 216 528831 0 Fax: +90 216 528831 1

35580 Izmir Folkart Towers Manas BIv. No 39 B Blok Kat: 31 Ofis: 3121 Phone: +90 232 390 9196 Fax: +90 216 528831 1

UKRAINE

03040 Kiev Vasilovskaya str. 14 off. 422-423 Phone: +380 44 496222 6 Fax: +380 44 496222 7

UNITED KINGDOM

Maidenhead (South) Berkshire, SL6 7RJ 2, The Switchback Gardner Road Phone: +44 16 28778556 Fax: +44 16 28783811

Manchester (North) M22 5WB Manchester International Office Centre Suite 3E (MIOC) Styal Road Phone: +44 16 149934 34 Fax: +44 16 149934 74

EBVElektronik

Distribution is today. Tomorrow is EBV! www.ebv.com