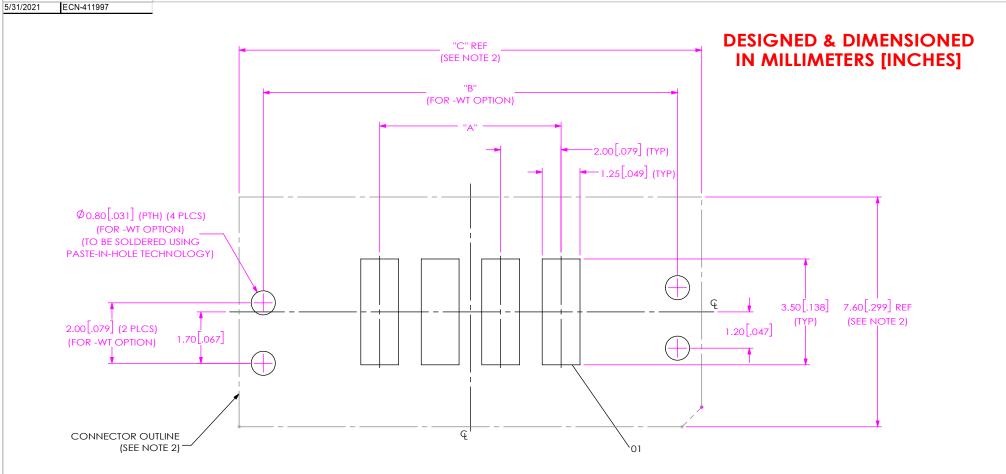
REVISION E

RECOMMENDED PCB LAYOUT FOR UMPT-XX-XX.X-XX-V-X-X-X-XR E



| TABLE 1 | | | | | | |
|--------------------|--------------|---------------|---------------|---------------|---------------|---------------|
| N₀ OF POSITIONS | "A" | "B" | "C" | "D" | "E" | "F" |
| -02 | 2.00 [.079] | 9.70 [.382] | 11.30 [.445] | 9.70 [.382] | 13.30 [.524] | 11.60 [.457] |
| -03 | 4.00 [.157] | 11.70 [.461] | 13.30 [.524] | 11.70 [.461] | 15.30 [.602] | 13.60 [.535] |
| -04 | 6.00 [.236] | 13.70 [.539] | 15.30 [.602] | 13.70 [.539] | 17.30 [.681] | 15.60 [.614] |
| -05 | 8.00 [.315] | 15.70 [.618] | 17.30 [.681] | 15.70 [.618] | 19.30 [.760] | 17.60 [.693] |
| -06 | 10.00 [.394] | 17.70 [.697] | 19.30 [.760] | 17.70 [.697] | 21.30 [.839] | 19.60 [.772] |
| -07 | 12.00 [.472] | 19.70 [.776] | 21.30 [.839] | 19.70 [.776] | 23.30 [.917] | 21.60 [.850] |
| -08 | 14.00 [.551] | 21.70 [.854] | 23.30 [.917] | 21.70 [.854] | 25.30 [.996] | 23.60 [.929] |
| -09 | 16.00 [.630] | 23.70 [.933] | 25.30 [.996] | 23.70 [.933] | 27.30 [1.075] | 25.60 [1.008] |
| -10 | 18.00 [.709] | 25.70 [1.012] | 27.30 [1.075] | 25.70 [1.012] | 29.30 [1.154] | 27.60 [1.087] |

NOTES:

- 1. ALL DIMENSIONS ARE SYMMETRIC ABOUT THE CENTERLINE.
- 2. CONNECTOR ENVELOPE DIMENSIONS. OTHER COMPONENTS PLACED ON PCB SHALL AVOID THIS ZONE.

* PROPRIETARY NOTE THIS DOCUMENT CONTAINS CONFIDENTIAL AND

PROPRIETARY INFORMATION AND ALL DESIGN,
MANUFACTURING, REPRODUCTION, USE, PATENT RIGHTS
AND SALES RIGHTS ARE EXPRESSLY RESERVED BY SANTEC,
INC. THIS DOCUMENT SHALL NOT BE DISCLOSED, BY MORE
OR PART, TO ANY UNAUTHORIZED PERSON OR ENTITY NOR
REPRODUCED, TRANSFERRED OR HOOSPROATED HAVING YOUNG THE PROPERST WATER OF THE PROPERST OF SANTEC, BY MANNER WITHOUT THE EXPRESS
WHITE PROJECT IN ANY MANNER WITHOUT THE EXPRESS
WHITE PROJECT OF SANTEC, BY MANNER WITHOUT THE EXPRESS



520 PARK EAST BLVD, NEW ALBANY, IN 47150 PHONE: 812-944-6733 FAX: 812-948-5047 e-Mail info@SAMTEC.com code 55322 NOTE: STENCIL TO BE 0.152[.0060] THICK.

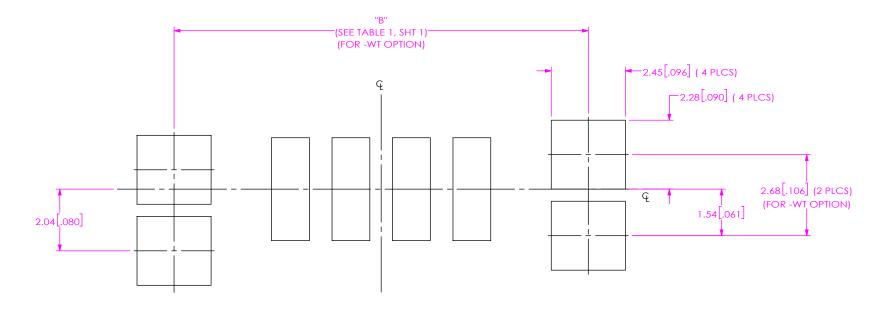


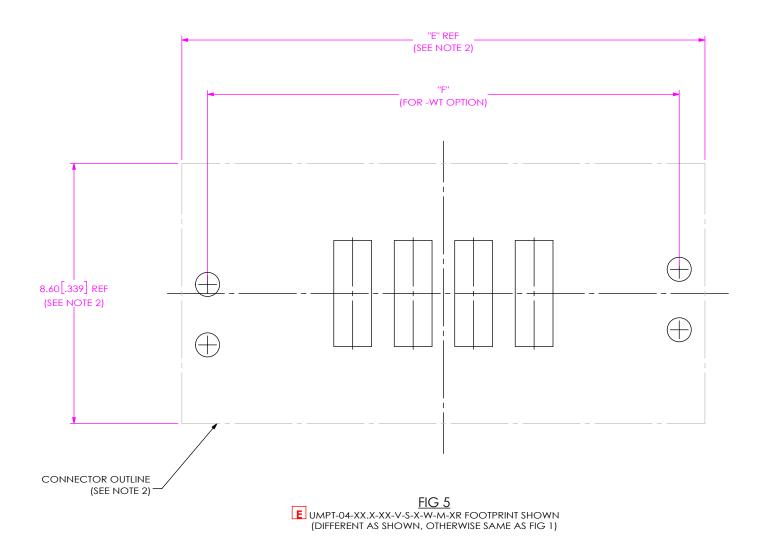
FIG 2

UMPT-04-XX.X-XX-V-S-X-W-X-XR STENCIL SHOWN
(DIFFERENT AS SHOWN, OTHERWISE SAME AS FIG 1)

PROPRIETARY INFORMATION AND ALL DESIGN,
MANUFACTURING, REPRODUCTION, USE PATENT RIGHTS
AND SALES RIGHTS ARE EXPRESSLY RESERVED BY SAMTHE,
INC. THIS DOCUMENT SHALL NOT BE DESCLOSED, IN WILLIAM
OF PART, TO ANY UNALITHORIZED PERSON OR ENTITY NOR
PREPRODUCED, TRANSFERRED OR MICOPPORTATE IN ANY
OTHER PROJECT IN ANY MANNER WITHOUT THE EXPRESS
WRITTEN CONSENSOR OF SAMTHE, INC.



520 PARK EAST BLVD, NEW ALBANY, IN 47150 PHONE: 812-944-6733 FAX: 812-948-5047 e-Mail info@SAMTEC.com code 55322



* PROPRIETARY NOTE*

**THIS DOCUMENT CONTAINS CONFIDENTIAL AND
PROPRIETARY INFORMATION AND ALL DESIGN,
MANUFACTURING, REPRODUCTION, USE, PATENT RIGHTS
AND SLASS RIGHTS, ARE CEPRESSLY RESERVED BY SAMFEC,
INC. THIS DOCUMENT SHALL NOT BE DESCLOSED, IN WHOLE
OF PART, TO ANY MUNITHORIZED PERSON OR ENTITY NOR
REPRODUCED, TRANSFERRED OR INCORPORATE IN ANY
OTHER PROJECT IN ANY MANANERS WITHOUT THE SPRESS'



NOTE: STENCIL TO BE 0.152[.0060] THICK.

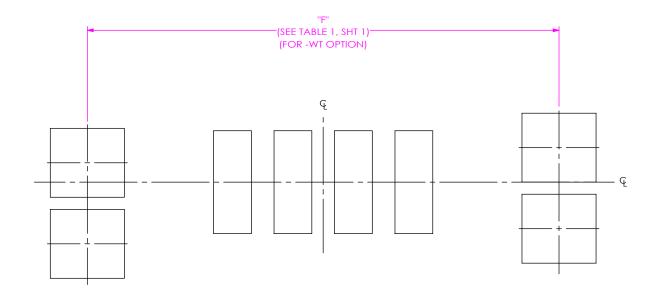


FIG 6

UMPT-04-XX.X-XX-V-S-X-W-M-XR STENCIL SHOWN
(DIFFERENT AS SHOWN, OTHERWISE SAME AS FIG 2 & 5)

PROPRIETARY INFORMATION AND ALL DESIGN, MANUFACTURING, REPRODUCTION, USE, PATENT RIGHTS AND SALES RIGHTS ARE EXPRESS Y RESERVED BY SAMFLE, INC. THIS DOCUMENT SHALL NOT BE DISCLOSED, IN WHICH OR PART, TO ANY UNAUTHORIZED PERSON OR ENTITY OF REPRODUCED, TRANSFERRED OR INCORPORATED IN ANY OTHER PROJECT IN ANY MANUFACTURING WITHOUT THE EXPRESS OF THE PRESSOR OF ENTITY OF THE PROJECT IN ANY MANUFACTURING WITHOUT THE EXPRESS.

