

# Murata Products for Automotive



# **Cars and the Future**

An indispensable element in an "omnipresent network society" – Murata technology links people and the ever-evolving automobile.

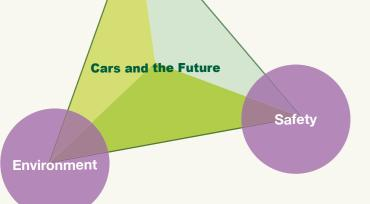




Ever-evolving automotive technology is no longer confined to the basic vehicle functions of propulsion, steering, and braking. It is now expanding into a variety of disciplines. Remarkable advances in automotive technology, most notably in areas such as telematics, advanced safety features, and environmental compatibility, have led to tremendous evolution in our vehicles and our automotive society since the days when vehicles were merely a means of getting around.

This evolution has been facilitated by electronic components that monitor the vehicle inside and out and exchange information among the components. Murata produces components that are so small and light you wouldn't even notice them on your fingertip and sensors and modules made of materials we have engineered at the molecular level.

We are staking our future potential and the boundless development of automobiles on these small electronic components. With our technology and know-how, Murata will contribute to developing a "ubiquitous network society" preserving the global environment, and creating a future with safer and more comfortable automobiles.



#### Index

Cars and the Future	01-02
Work in Automotive	03-04
Circuit Applications	05-06
Specific Use Products Lineup	07-09
Products Lineup	10-20
Corporate Activities	21–22

http://www.murata.com/en-global/apps/auto

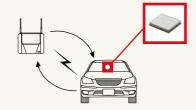
#### **For Telematics**

Murata's information communication technology – contributing to automotive telematics.

Murata contributes to the development of mobile communication systems with the technology and know-how we developed for the information communication equipment market and with the high reliability that comes with the outstanding heat and vibration resistance typical of our ceramic components. Automotive telematics achieves the combining of a radio transmission system with the car navigation and security system. Murata's information communication technology is also playing an active role in making such new systems preventage.

#### Network on Wheels

Various wireless communication standards are used for information and communications in vehicles. Murata offers a highly reliable connectivity module, making full use of the excellent high frequency portion and high frequency circuit technology.



#### Connectivity Module

On-board Communication Module for Automobiles

Murata has achieved the wireless communication functions required for on-board communications with compact modules, such as Bluetooth®, Wi-Fi®, GPS, FM and others.

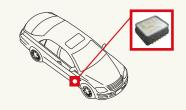
# **For Safety**

Murata's sensing technology – protecting both people and cars.

Sensing technology provides precision control by electronics, which is essential for the safety systems of vehicles. Murata's electronic components, including various sensors, support a pleasant driving experience with excellent performance by the latest technology and high reliability that can only be provided by ceramics, which can endure severe operating conditions.

#### 3D Autonomic Nervous Structure

This is a sensing technology that promotes improvements in the safety functions and intelligence of vehicles. Only Murata's 3D MEMS technology can provide a reduction of the cross axis, improving reliability of linearity.



#### MEMS Acceleration Sensor

■For ESC Acceleration Detection

Excellent temperature drift characteristic. Compliant to Quality Standard AECQ100 for automobiles.

#### For the Environment

The next generation performance – providing cars for the earth's environment.

Consideration of the global environment is important for the automobile industry. Murata helps reduce CO<sub>2</sub> and conserve energy by developing and supplying electronic components that take advantage of such characteristics of ceramics as compactness and thermal resistance. We are helping to expand the market share of environmentally friendly vehicles such as electric vehicles (EVs) and hybrid electric vehicles (HEVs).

#### Intelligent Power Solution

Murata's unique "smart" power supply provides amazing value by combining intelligent energy saving features and high power output in an ultra-small package.

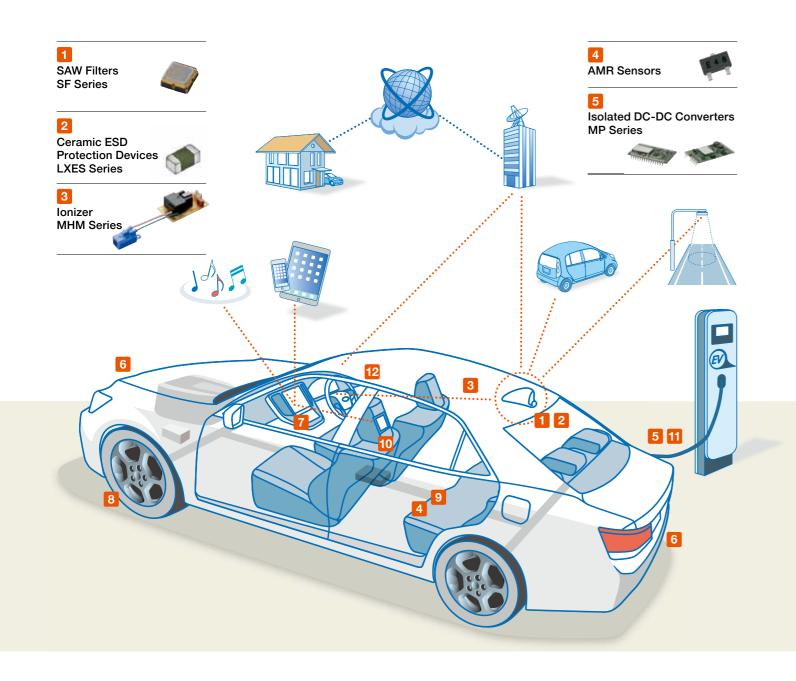


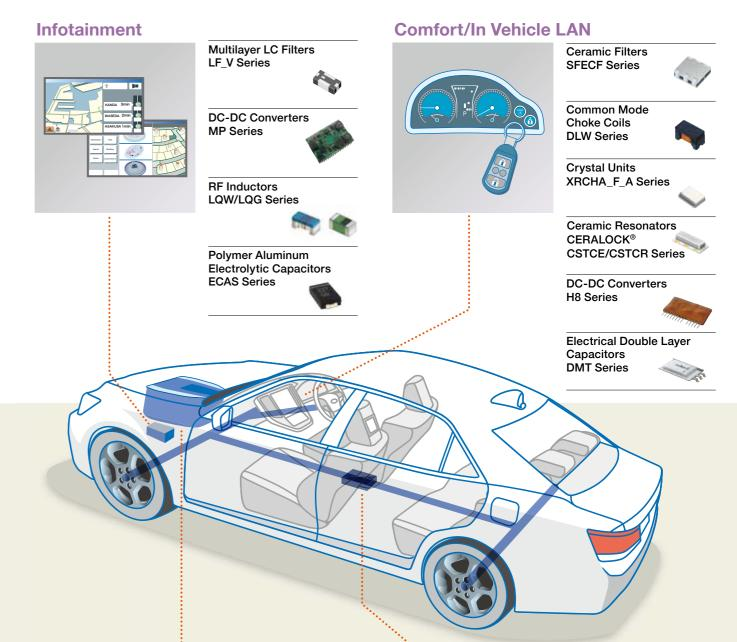
#### DC-DC Converter for E-Bike

■For E-bike auxiliary drive
Highly efficient
Non-isolated type
Small (palm sized) module & lightweight
Conforms to IP56 for dust and water
ingress

Bluetooth is a registered trademark of Bluetooth SIG, Inc. of the United States. Wi-Fi is a registered trademark or trademark of Wi-Fi Alliance.

# Work in Automotive













Wi-Fi® Modules

Ultrasonic Sensors Open Structure Type MA Series



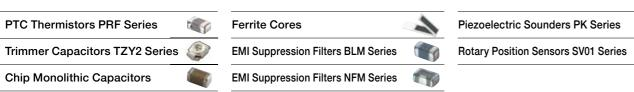


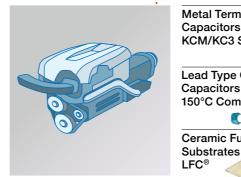






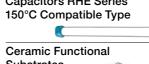






**Powertrain** 



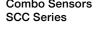


Common Mode Choke Coils **PLT10H Series** 

**Safety** 

Acceleration Sensors **SCA Series** 



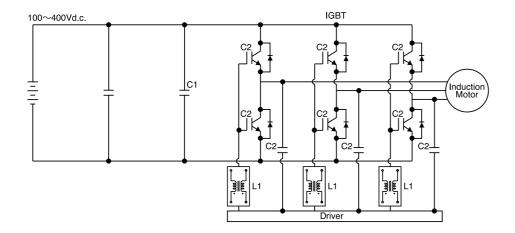




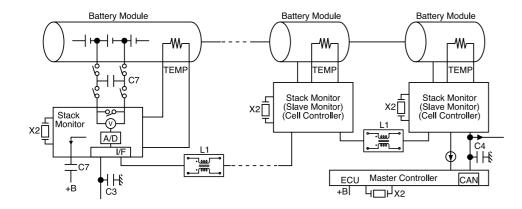


# Circuit Applications

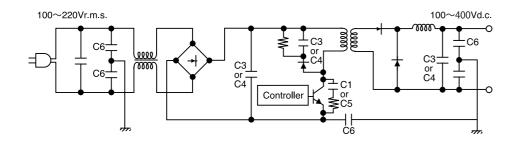
### PIM (Power Inverter Module)



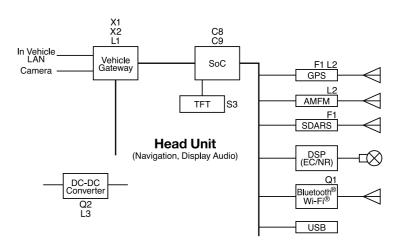
### **BMS (Battery Management System)**



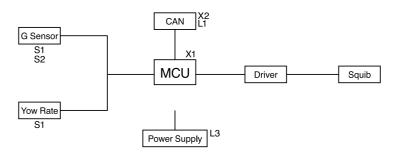
## OBC (On Board Charger)



### IVI (In Vehicle Infotainment)



### **Airbag Combined Stability Controller**



C1	Metal Terminal Monolithic Ceramic Capacitors (for 250V or more)	KC3 Series/X7T
C2	Chip Monolithic Ceramic Capacitors (for 250V or more)	GCM Series/U2J
C3	Chip Monolithic Ceramic Capacitors (Soft Termination Type)	GCJ Series/X7R
C4	Metal Terminal Monolithic Ceramic Capacitors	KCM Series/X7R
C5	Chip Monolithic Ceramic Capacitors (High Allowable Ripple Current Type)	GC3 Series/X7T
C6	Safety Standard Certified Ceramic Capacitors	DE6 Series
<b>C</b> 7	Chip Monolithic Ceramic Capacitors	GCM Series
C8	Low ESL Ceramic Capacitors	LL Series
C9	3-Terminal Capacitors	NFM Series
F1	SAW Filters	SF Series
L1	Chip Common Mode Choke Coils	DLW Series
L2	RF Inductors	LQP/LQG/LQW Series
L3	Inductors for Power Lines	LQM/LQH Series
Q1	Connectivity Modules	LBW Series
Q2	DC-DC Converters	MP Series
S1	Combined Gyroscopes and Accelerometers	SCC Series
<b>S2</b>	Accelerometers	SCA Series
<b>S</b> 3	Rotary Position Sensors	SV01 Series
X1	Crystal Units	XRCHA-F-A Series
X2	Ceramic Resonators (CERALOCK®)	CSTCR/CSTCE Series

# **Specific Use Products Lineup**





#### **Isolated Type DC-DC Converters**

For Battery Management System of PHEV/HEV Solutions requiring smaller size and lighter weight, Murata provides custom high reliability, high efficiency and low noise emission isolated multi-output DC-DC Converters.



#### **Lead Type Ceramic Capacitors**

This is an IEC60384-14 Class X1/Y2 certified product (basic insulation). The X1, Y2 class products satisfy the safety standards of UL/ENEC (VDE).



Series	TC Code	D	Rated Voltage									Operating Temperature		
		(mm)	(V)										1000μ	Range (°C)
DE6B3	В	8 to 9	AC300 (r.m.s.)				100pF-	680pF						-40 to +125
DE6E3	E	7 to 12	AC300 (r.m.s.)					1000pF-4	700pF					10 10 1120





#### **Ultrasonic Sensors**

Measures the distance between the car and the object behind it when backing up to park. Has a flat orientation, being wide horizontally and narrow vertically.



Series	Туре	Using Method	Nominal Frequency (kHz)	Sensitivity (dB)	Sound Pressure Level (dB)	Directivity (deg.)	Size (mm)
MA40MF14-0N,0B	Drip Proof Type	Dual Use	40	-87 min.	103 min.	110°x50° typ.	ø14
Series	Туре	Using Method	Nominal Frequency (kHz)	Capacitance (pF)	Overall Sensitivity (Vop)	Directivity (deg.)	Size (mm)
MA58AF14-0N,0B	Drip Proof Type	Dual Use	58	1400 typ.	2.0 typ.	75°×35° typ.	ø14

The detection distance and resolution vary according to the circuit to be used.



#### Shock Sensors

Used to detect tire revolutions to save battery power in TPMS.



Series	Inclination Angle of Primary Axis (deg.)	Electric Charge Sensitivity	Insulation Resistance (MΩ)	Resonant Frequency (kHz)	Capacitance (pF)	Operating Temperature Range (°C)	Size (mm)
PKGS-25TA-R	25	0.205pC/G	500 min.	39 typ.	240		
PKGS-00TAV-R	0	0.80mV/G	500 min.	39 typ.	245	-40 to +125	4.8×2.3×1.3
PKGS-45TAV-R1	45	0.77mV/G	500 min.	37 typ.	195		

#### **Combined Gyro Sensors and Accelerometers**

Murata is the market leading manufacturer and supplier of sensitive (low-g) acceleration and inclination sensors to the global automotive industry.

We are the pioneer in the active application of silicon sensor technology to road safety.



#### **■** Combined Gyro Sensors and Accelerometers

Series	No. of Axis	Range	Supply Voltage	Temperature Range	Sensitivity	Signal Bandwidth	Output Type	Typical Applications
SCC1300	1-Axis Gyro 3-Axis	±100°/s, ±2.0g	5V Analog	-40 to +125°C	50LSB/(°/s), 1800LSB/g	50Hz. 45Hz	Digital/SPI	
		±300°/s, ±6.0g	3.3V Digital	-40 to +125 C	18LSB/(°/s), 650LSB/g	001 12, 401 12	Digital/Of 1	Platform Stabilization Motion Analysis and Control
SCR1100	1 Avia Cura	±100°/s	5V Analog	-40 to +125°C	50LSB/(°/s)	50Hz	Digital/SPI	Guidance and Navigation Systems
30N1100	1-Axis Gylo	1-Axis Gyro ±300°/s	3.3V Digital		18LSB/(°/s)			



#### Accelerometers

	Acceleto	4.								
ı	Series	No. of Axis	Range	Supply Voltage	Temperature Range	Sensitivity	Signal Bandwidth	Output Type	Typical Applications	
	SCA600	1	±1.5 to ±12.3g	5V	-40 to +125°C	0.15 to 2V/g	50 to 400Hz	Analog		
	SCA800	1	±2g	3.3V	-40 to +125°C	900LSB/g	50Hz	Digital/SPI		
	SCA1000	±1.7g	±1.7g	5V	-40 to +125°C	1.2V/g	50Hz	Analog/Digital	Automotive Safety	
	30A1000	۷	±4g	3V -40 t0 +12	-40 to +123 G	0.55V/g	115Hz	/ maiog/ Digital	Critical Applications, IMU,	
	SCA2100	2	±2g	3.3V	-40 to +125°C	900LSB/g	45Hz	Digital/SPI	Industrial Applications	
	SCA2100		3100 3	±2g	3.3V	-40 to +125°C	900LSB/g	45Hz	Digital/SPI	
	SCA3100	3	±6g	3.30	-40 to +125 C	650LSB/g	40112	Digital/SPI		
	SCA100T	2	±12g	5V	-40 to +125°C	0.17V/g	400Hz	Analog/Digital	Automotive Security Applications, Industrial Applications	





#### **SAW Filters**

E (3.0x3.0mm), G (2.5x2.0mm), H (2.0x1.6mm) packages



1	Series	Center Frequency	IL Typ (dB)	BW (MHz)	Package Size (mm)	Comments	Status
		1575.42 MHz	2.68	2	3.0x3.0 6 Pin Single Ended	GPS	MP
	SF1186G	1575.42 MHz	1.5	2	2.5x2.0 4 Pin Single Ended	GPS	MP
	SF1186H-2	1575.42 MHz	1.15	2	2.0x1.6 4 Pin Single Ended	GPS	MP
	SF1186H-3	1575.42 MHz	1.15	2	2.0x1.6 4 Pin Single Ended	GPS 105 °C	MP
	SF2353E	1582.4 MHz	2.10	46.61	3.0x3.0 6 Pin Single Ended	GPS/Glonass	MP

### **Connectivity Modules**

This product can be used for communication in Bluetooth®, Wi-Fi®, GPS, FM and others. One stop solution of multimedia environment in the automotive.



### Thip Multilayer LC Filters (Available for consumer grade use only.)

Ultra-small and low-profile filters based on ceramic multilayer technology.

#### **■** Band Pass Filters





LFL18\_V Series

**■ Low Pass Filters** 

LFL21\_V Series

#### Chip Multilayer Baluns (Available for consumer grade use only.)

SMD baluns constructed with a copper conductor and ceramic material. Ideal for high-frequency applications. Small-size and low-loss baluns can be customized for balance impedance of  $50\Omega$  to  $200\Omega$ .





LDB21\_V Series





#### Thip Multilayer Hybrid Dividers (Available for consumer grade use only.)

Power divider with a multilayer low pass filter in an ultra-compact package.







#### Thip Multilayer Couplers (Available for consumer grade use only.)

An ultra-small, low-profile directional coupler based on ceramic multilayer technology. This coupler achieves ultra-small size, low insertion loss and high isolation.







#### **DC-DC Converters**

Murata provides custom DC-DC Converters designed for power supply of Navigation System, Audio System, DVD and HDD.





K35E.pdf Jun.15,2015

# Products Lineup

#### Capacitors

#### **Application Matrix**

	Product Name	Series	Powertrain	Safety	Comfort	Infotainment
	General Purpose Products for Automotive	GCM	•	•	•	•
	For General Purpose (Infotainment/Comfort)	GRM			•	•
	Products Based on the Electrical Appliance and Material Safety Law of Japan	GA2			•	•
	Safety Standard Certified Type	GA3			•	•
	High Effective Capacitance & High Allowable Ripple Current	GC3	•	•	•	•
	Specially Designed Product to Reduce Shorts	GCD	•	•	•	•
	Specially Designed Product to Reduce Shorts & Resin Electrode Products	GCE	•	•	•	•
	Conductivity Adhesive Compatible Type	GCG	•	•	•	•
	Resin External Electrode Products	GCJ	•	•	•	•
	High Frequency High Q Type 1005(in mm)/0402(in inch) Size Max.	GJM			•	•
	Top & Bottom Electrode Type for Bonding	GMA			•	•
	Compatible to Bonding/AuSn Soldering	GMD			•	•
MLCC	High Frequency High Q Type 1608(in mm)/0603(in inch) Size Min.	GQM			•	•
	High Effective Capacitance & High Allowable Ripple Current	GR3			•	•
	For Ethernet LAN & Primary-secondary Coupling of DC-DC Converters	GR4			•	•
	Resin External Electrode Type	GRJ			•	•
	Metal Terminal Type/High Effective Capacitance & High Allowable Ripple Current for Automotive	KC3	•	•	•	•
	Metal Terminal Type for Automotive	KCM	•	•	•	•
	Metal Terminal Type High Effective Capacitance & High Allowable Ripple Current for General Purpose	KR3			•	•
	Metal Terminal Type for General Purpose (Infotainment/Comfort)	KRM			•	•
	8-Terminal Low ESL Type	LLA			•	•
	LW Reversed Low ESL Type	LLL			•	•
	10-Terminal Low ESL Type	LLM			•	•
	ESR Controlled Low ESL Type	LLR			•	•
	Safety Standard Certified (IEC60384-14 Class X1/Y1)	DE1			•	•
	Safety Standard Certified (IEC60384-14 Class X1/Y2)	DE2			•	•
	Safety Standard Certified (IEC60384-14 Class X1/Y2 for Automotive)	DE6	•	•	•	•
	High Voltage (Class 1 (Char. SL) DC1-3.15kV Rated)	DEA			•	•
	High Voltage (Class 2 DC1-3.15kV Rated)	DEB			•	•
	High Voltage (Class 1, 2 DC6.3kV Rated)	DEC			•	•
_ead	High Voltage (LCD Backlight Inverter Circuit)	DEF			•	•
Гуре	High Voltage (High Temperature Guaranteed, Low-dissipation Factor (Char. R, C)	DEH			•	•
	Based on the Electrical Appliance and Material Safety Law of Japan	DEJ			•	•
	High Voltage (High Temperature Guaranteed, Low-dissipation Factor (Char. D)	DES			•	•
	Ultrahigh Voltage	DHR			•	•
	125°C Compatible Type for Automotive	RCE	•	•	•	•
	Monolithic Lead Type for Consumer Market	RDE			•	•
	150°C Compatible Type for Automotive	RHE	•	•	•	•
olymer	Aluminum Electrolytic Capacitors	ECAS			•	•
Electrica	al Double Layer Capacitors	DMT			•	
Trimmer	Capacitors	TZ			•	•

Continued on the following page.

#### **Chip Monolithic Ceramic Capacitors/Lead Type Ceramic Capacitors**

#### Powertrain/Safety

Se	eries	Series Name	Characteristics	Rated Voltage	Capacitance           pF         μF           1 10 100 1000 10000 0.1 1 1 10 100 1000
GCM		General Purpose Products for Automotive	AEC- Q200	6.3Vdc-1000Vdc	1.0pF-47µF
GCD		Specially Designed Product to Reduce Shorts	AEC- Q200 Fail Defecting crack	25Vdc-100Vdc	1000pF-0.10µF
GCE		Specially Designed Product to Reduce Shorts & Resin Electrode Products	AEC- Q200 Fail Deflecting crack	25Vdc-100Vdc	1000pF-0.10µF
GCG		Conductivity Adhesive Compatible Type	AEC- Q200 Deflecting crack Soldering	16Vdc-100Vdc	10pF-10μF
GCJ		Resin External Electrode Products	AEC- Q200 Fail Deflecting crack	6.3Vdc-1000Vdc	220pF-47µF
GC3		High Effective Capacitance & High Allowable Ripple Current	AEC- Q200 Anti- noise	250Vdc-630Vdc	10000pF-1.0µF
KCM		Metal Terminal Type for Automotive	AEC- Q200 Anti- noise Crack Soldering Crack	25Vdc-100Vdc	4.7μF-68μF
КС3		Metal Terminal Type/High Effective Capacitance & High Allowable Ripple Current for Automotive	AEC- Q200 Anti- noise Crack Soldering crack	250Vdc-630Vdc	0.10µF-2.2µF
DE6		Safety Standard Certified (IEC60384-14 Class X1/Y2 for Automotive)	AEC- Q200 standard	300Vac (r.m.s.)	100pF-4700pF
RCE		125°C Compatible Type for Automotive	AEC- Q200	25Vdc-1000Vdc	1.0pF-22µF
RHE		150°C Compatible Type for Automotive	AEC- Q200	50Vdc-100Vdc	100pF-10µF

#### Infotainment/Comfort

				Rated Voltage	Capacitance
Se	ries	Series Name	Characteristics	V kV	pF uF
				1 10 100 1 10	0.1 1 10 100 1000 10000 0.1 1 10 100 100
GRM		For General Purpose (Infotainment/Comfort)			
				2.5Vdc-3150Vdc	0.10pF-100μF
GA2		Products Based on the Electrical Appliance and Material Safety Law of Japan		250Vac	470pF-0.10µF
GA3		Safety Standard Certified Type		250Vac	10pF-56000pF
GJM		High Frequency High Q Type 1005(in mm)/0402(in inch) Size Max.	High Q	25Vdc-50Vdc	0.10pF-47pF
GMA	<b>4</b>	Top & Bottom Electrode Type for Bonding		6.3Vdc-100Vdc	100pF-0.47µF
GMD		Compatible to Bonding/AuSn Soldering		6.3Vdc-50Vdc	100pF-0.47µF
GQM		High Frequency High Q Type 1608(in mm)/0603(in inch) Size Min.	High Q	50Vdc-500Vdc	0.10pF-100pF
GR3		High Effective Capacitance & High Allowable Ripple Current	Anti- noise	250Vdc-630Vdc	10000pF-1.0µF
GR4		For Ethernet LAN & Primary-secondary Coupling of DC-DC Converters		2000Vdc	100pF-10000pF
GRJ		Resin External Electrode Type	Deflecting crack	6.3Vdc-1000Vdc	470pF-47μF
KR3		Metal Terminal Type High Effective Capacitance & High Allowable Ripple Current for General Purpose	Anti- noise crack Soldering crack	250Vdc-630Vdc	0.10µF-2.2µF
KRM		Metal Terminal Type for General Purpose (Infotainment/Comfort)	Anti- noise Defecting crack Soldering crack	25Vdc-1000Vdc	68000pF-68µF

Continued on the following page.

				Rated Voltage	Capacitance
Se	ries	Series Name	Characteristics	V kV	pF μF 1 10 100 1000 10000 0.1 1 10 100 1000
LLA		8-Terminal Low ESL Type	Low	4Vdc-25Vdc	10000pF-4.7μF
LLL		LW Reversed Low ESL Type	Low	4Vdc-50Vdc	2200pF-10µF
LLM		10-Terminal Low ESL Type	Low ESL	4Vdc-16Vdc	0.10µF-2.2µF
LLR		ESR Controlled Low ESL Type	Low	4Vdc	1.0µF
DE1		Safety Standard Certified (IEC60384-14 Class X1/Y1)		250Vac (r.m.s.)-300Vac (r.m.s.)	10pF-4700pF
DE2		Safety Standard Certified (IEC60384-14 Class X1/Y2)		250Vac (r.m.s.)-300Vac (r.m.s.)	10pF-10000pF
DEA		High Voltage (Class 1 (Char. SL) DC1-3.15kV Rated)		1000Vdc-3150Vdc	10pF-560pF
DEB	•	High Voltage (Class 2 DC1-3.15kV Rated)		1000Vdc-3150Vdc	100pF-10000pF
DEC		High Voltage (Class 1, 2 DC6.3kV Rated)		6300Vdc	10pF-2200pF
DEF	•	High Voltage (LCD Backlight Inverter Circuit)		6300Vdc (p-p) 2.	.0pF-47pF
DEH	•	High Voltage (High Temperature Guaranteed, Low-dissipation Factor (Char. R, C)		500Vdc-3150Vdc	150pF-4700pF
DEJ		Based on the Electrical Appliance and Material Safety Law of Japan		250Vac (r.m.s.)	1000pF-10000pF
DES		High Voltage (High Temperature Guaranteed, Low-dissipation Factor (Char. D)		500Vdc-1000Vdc	100pF-4700pF
DHR		Ultrahigh Voltage	Ultrahighvoltage Deflecting crack Soldering crack	10kVdc-15kVdc	100pF-1000pF
RDE		Monolithic Lead Type for Consumer Market	Anti- noise crack Soldering crack	25Vdc-1000Vdc	1.0pF-47µF

#### **Explanation of Symbols**

AEC-Q200 compliant product

ligh Q Low dissipation for high frequency

Soldering crack Product with solder cracking suppression

Antinoise Product suitable for acoustic noise reduction and low distortion

Fail safe product

Low inductance

Deflecting crack

Product resistant to deflection cracking

Ultrahighvoltage
Withstands voltage of 10-40kV

Safety
standard

Certified by safety standard

#### Polymer Aluminum Electrolytic Capacitors

#### Infotainment/Comfort

Series				Capacita	nce	
		L×W	Characteristics	V kV	pF	μF
				1 10 100 1 10	0.1 1 10 100 1000 10000	0.1 1 10 100 1000
ECAS		7.3×4.3mm	Large Cap	2Vdc-16Vdc		6.8μF-560μF

#### **Explanation of Symbols**



No DC bias characteristics

Continued on the following page.

#### **Electrical Double Layer Capacitors**

#### Comfort

Series Rated Voltage (V)			Nominal Capacitance (mF) ( ): Tolerance	ESR@1kHz (mΩ)	Size (mm)	Operating Temperature (°C)	
DMT	Win .	4.2	470 (±20%)	130	21.0×14.0×3.5	-40 to +85	

Optimal for peak power assist during wireless communication for RKE.

### Trimmer Capacitors

#### Infotainment/Comfort

Series		Туре	Size	The Number of	Rated Voltage	Variable Range (pF)				
				(mm) Product		(Vdc)				
	TZY2_AC01	(2)	SMD	2.5×3.2×1.25	8	25		0.0	6pF-45pF	
	TZB4	(4)	SMD	4.0×4.5×3.0	8	100			1.4pF-50pF	ı

### Noise Suppression Products

#### **Application Matrix**

Product Name	Series	Powertrain	Safety	Comfort	Infotainment
Chip Ferrite Beads	BLM	•	•	•	•
	NFM	•	•	•	•
Chia FMIFII ®	NFL			•	•
Chip EMIFIL®	NFE	•	•	•	•
	NFZ			•	•
Block Type EMIFIL®	BNX	•	•	•	•
Chip Common Mode Choke Coils	DLW	•	•	•	•
Chip Continion wode Choke Colls	DLM			•	•
Common Mode Choke Coils	PLT	•	•	•	•
EMIGARD® (EMIFIL® with Varistor Function)	VFC	•	•	•	•
Disc Type EMIFIL®	DSS			•	•
Ferrite Cores	FS			•	•

#### **EMI Suppression Filters**

#### Powertrain/Safety

BL□	Inductor Type	Series		Size Code in inch (in mm)	Impedance (Ω) at 100MHz	Effective Frequency Range (Applicable Frequency Ranges are only for reference 10kHz 100kHz 1MHz 10MHz 100MHz 1GHz 10GHz		
	For General Signal Lines	BLM_AG		0402-0805 (1005-2012)	10-1000	_		
For General Band Noise	For High Speed Signal Lines	BLM_B		0402-0805 (1005-2012)	5-2700	_		
	Power Lines Type	BLM_PG*		0603-1806 (1608-4516)	22(6A)-1000(1.5A)	_		
For GHz	Universal Type [Power Lines/Signal Lines]	BLM18EG*		0603 (1608)	100(2A)-600(0.5A)			
Band Noise	Signal Lines Type	BLM_HG·HD		0402-0603 (1005-1608)	470-1800			

 $^{\star}$  The derating of rated current is required for some items according to the operating temperature. Continued on the following page.  $\begin{tabular}{|c|c|c|c|}\hline Z\end{tabular}$ 

<b>NF</b> ☐ Capacitor Type	Series	Size Code in inch (in mm)	Capacitance (F)	Effective Frequency Range (Applicable Frequency Ranges are only for reference.) 10kHz 100kHz 1MHz 10MHz 100MHz 1GHz 10GHz
Universal Type	NFM21HC	0805 (2012)	22p-1µ	
[Power Lines/Signal Lines]	NFM31HK*	1206 (3216)	10000p-0.1μ	
NF□ LC Combined Type	Series	Size Code in inch (in mm)	Capacitance (F)	Effective Frequency Range (Applicable Frequency Ranges are only for reference.)  10kHz 100kHz 1MHz 10MHz 100MHz 1GHz 10GHz
Universal Type [Power Lines/Signal Lines]	NFE61HT	2706 (6816)	33p-3300p	
DL Common Mode Choke Coils	Series	Size Code in inch (in mm)	Common Mode Impedance (Ω) at 100MHz	Effective Frequency Range (Applicable Frequency Ranges are only for reference.)  100kHz 1MHz 10MHz 100MHz 1GHz 10GHz
Signal Lines For Differential Type Signal Lines	DLW31S	1206 (3216)	2200	
DL Common Mode Choke Coils	Series	Size Code in inch (in mm)	Common Mode Inductance (µH) at 100MHz	Effective Frequency Range (Applicable Frequency Ranges are only for reference.) 100kHz 1MHz 10MHz 100MHz 1GHz 10GHz
Signal Lines For Differential Signal Lines	DLW43S	1812 (4532)	11-100	
Large Current Common Mode Choke Coils for Automotive Available	Series	Size Code in inch (in mm)	Common Mode Impedance (Ω) at 10MHz	Effective Frequency Range (Applicable Frequency Ranges are only for reference.) 100kHz 1MHz 10MHz 100MHz 1GHz 10GHz

BNX□ Block EMIFIL®		Series		Height (mm)	Rated Voltage (Vdc)	Rated Current (A)	Effective Frequency Range (Applicable Frequency Ranges are only for reference.)  10kHz 100kHz 1MHz 10MHz 100MHz 1GHz 10GHz
		BNX024H01*		3.5	50	15	
	SMD Type s	BNX025H01*		3.5	25	15	
Power Lines Type		BNX026H01*		3.5	50	15	
		BNX027H01*		3.5	16	15	
	Lead Type	BNX012H01*		8.5 max.	50	15	

45-1000

VF□ Lead Type Capacitors with Varistor Function Series		Height	Capacitance	Varistor Voltage	
		(mm)	(F)	(V)	
Power Lines Type	VFC2		6.0 max.	1.0μ	27

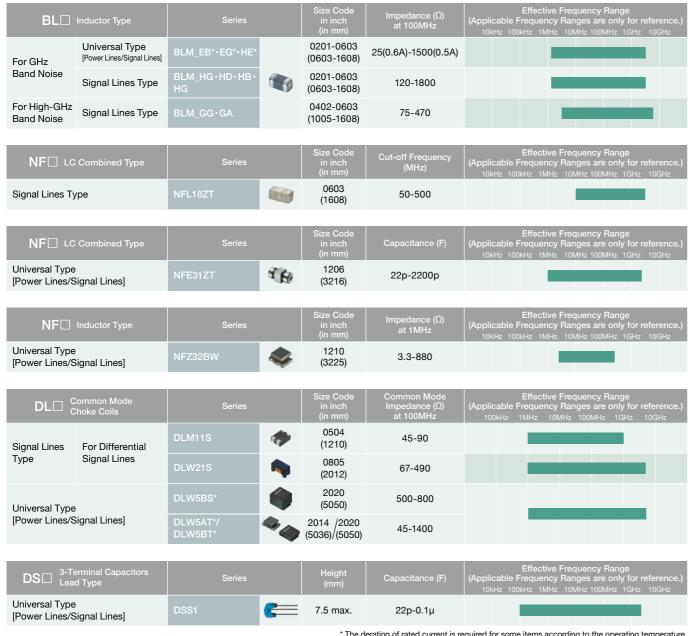
#### Infotainment/Comfort

Power Lines Type

BL□	BL□ Inductor Type		Series		Impedance (Ω) at 100MHz	Effective Frequency Range (Applicable Frequency Ranges are only for reference 10kHz 100kHz 1MHz 10MHz 100MHz 1GHz 10GHz		
	Universal Type [Power Lines/Signal Lines]	BLM_AX		0201-0402 (0603-1005)	10-1000			
	For General Signal Lines	BLM_AG		0201-0805 (0603-2012)	10-1000			
For General Band Noise	For High Speed Signal Lines	BLM_B		0201-0805 (0603-2012)	5-2700	_		
	Power Lines Type	BLM_PX*•PG*•P*• KG*•SG*		0201-1806 (0603-4516)	10(1A)-1000(1.5A)			
		BLE32PN		1210 (3225)	30			

 $^{\star}$  The derating of rated current is required for some items according to the operating temperature.

Continued on the following page.  $\begin{tabular}{|c|c|c|c|}\hline Z\end{tabular}$ 



<sup>\*</sup> The derating of rated current is required for some items according to the operating temperature.

#### **Ferrite Cores**

#### Infotainment/Comfort

Туре		Line-up	Frequency (MHz)
Coating Cores		Workable with all line-ups	Several 10 to Several 100
Thin Type Sandwich Cores	1	Length of Core 10, 15, 20, 22, 29mm	Several 10 to Several 100

Coated type with a 50µm thin film coating that prevents scattering. Thin type sandwich core (split type) provides prevention effectiveness if cracking should occur.

#### Inductors



#### **Application Matrix**

Product Name	Series	Powertrain	Safety	Comfort	Infotainment
RF Inductors Film Type	LQP			•	•
RF Inductors Multilayer Type	LQG	•	•	•	•
RF Inductors/Power Lines Wire Wound Type	LQW			•	•
Power Lines/General Circuit Multilayer Type	LQM	•	•	•	•
Power Lines/General Circuit Wire Wound Type	LQH	•	•	•	•

#### Powertrain/Safety

Series	Туре	Size Code in inch (in mm)	Thickness (mm/max.)	Inductance Range (H) 1n 10n 100n 1µ 10µ 100µ 1m 10m	Rated Current
LQG	RF Inductors Multilayer Type	0402 (1005)	-	1.0nH-270nH	110mA-300mA
LQG	Til illuctors wulltager type	0603 (1608)	-	1.2nH-270nH	200mA-500mA
LQM	Power Lines/General Circuit Multilayer Type	0805 (2012)	1.2 ≥ Size T ≥ 1	<b> </b> 2.2µH	800mA
LQH	Power Lines/General Circuit Wire Wound Type	1210 (3225)	Size T > 1.2	0.15µH-22µH	250mA-1.45A

#### Infotainment/Comfort

Series	Туре	Size Code in inch (in mm)	Thickness (mm/max.)	Inductance Range (H) 1n 10n 100n 1µ 10µ 100µ 1m 10m	Rated Current		
LQP	RF Inductors Film Type	0201 (0603)	-	0.6nH-120nH	80mA-850mA		
LQG	RF Inductors Multilayer Type	0402 (1005)	-	1.0nH-270nH	110mA-300mA		
LQW	RF Inductors/Power Lines	0402 (1005)	-	1.3nH-120nH	110mA-1.2A		
LQW	Wire Wound Type	0603 (1608)	-	2.2nH-470nH	75mA-1.4A		
		0805	1 > Size T	0.47µH-2.2µH	600mA-1.1A		
		(2012)	1.2 ≥ Size T ≥ 1	0.47µН-4.7µН	800mA-1.3A		
LQM	Power Lines/General Circuit Multilayer Type			0806 (2016)	1.2 ≥ Size T ≥ 1	0.47µН-4.7µН	1.1A-1.6A
		1008	1 > Size T	<b> </b> 0.56µH	1.5A		
		(2520)	1.2 ≥ Size T ≥ 1	0.24µH-4.7µH	800mA-1.8A		
		1008 (2520)	1.2 ≥ Size T ≥ 1	0.47μH-22μH	430mA-2.75A		
		1206 (3216)	Size T > 1.2	0.054µН-0.88µН	180mA-920mA		
		1210 (3225)	Size T > 1.2	0.47µН-330µН	60mA-2.9A		
LQH	Power Lines/General Circuit Wire Wound Type	1212 (3030)	1.2 ≥ Size T ≥ 1	0.47µН-47µН	460mA-2.86A		
		1515 (4040)	1.2 ≥ Size T ≥ 1	0.68μΗ-47μΗ	410mA-2.5A		
		1812 (4532)	Size T > 1.2	1.0µН-2200µН	30mA-3.3A		
		2020 (5050)	Size T > 1.2	0.47µН-22µН	1.05A-4.0A		

#### **Thermistors**

#### **Application Matrix**

Product Name		Series	Powertrain	Safety	Comfort	Infotainment
PTC Thermistors (POSISTOR®)	Chip Type	PRF	•	•	•	•
		PRG	•	•	•	•
	Lead Type	PTGL	•	•	•	•

#### **PTC Thermistors (POSISTOR®) Chip Type**

Optimal for overheat detection at heat generation areas including power transistors, power diodes and power ICs.

Series	Sensing Temperature	Max. Voltage	Operating Temperature Range
	(°C)	(V)	(°C)
PRF	+65 to +145*	32	-40 to +150

\* The line-up contains nine models in 10°C increments. Detection precision: ±5°C (±3°C models are also available.)

Optimal for over-current protection for various circuits including those for car navigation.

Series	Sensing Temperature	Max. Voltage	Operating Temperature Range	
	(°C)	(V)	(°C)	
PRG	±20	16 to 20	-40 to +105	

#### PTC Thermistors (POSISTOR®) Lead Type

Optimal for over-current protection for various circuits including those for car navigation.

Series	Resistance Tolerance (%)	Operating Temperature Range (°C)	Max. Voltage (V)
DTOL E	±10	-40 to +125	16 to 140
PTGL□S	±20	-30 to +85	10 to 140

#### **Timing Devices**

#### **Application Matrix**

Product Name	Series	Powertrain	Safety	Comfort	Infotainment
Crystal Units	XRC	•	•	•	•
Ceramic Resonators CERALOCK®	CSTCR/CSTCE	•	•	•	•

#### Crystal Units

Murata offers a wide lineup of small Crystal Units based on the original excellent package technology and high grade quartz crystal elements. Suitable for Powertrain, ADAS, Chassis and Safety applications, etc.



XRCHA\_F\_A

XRCHA_F_A ±100 -40 to +125	Series	Frequency Range (MHz)  1 2 3 4 5 6 7 8 9 10 20 30 40 50 70 100	Frequency Shift by Temperature (ppm)	Operating Temperature Range (°C)
	XRCHA_F_A	16.0000±0.1%-24.0000±0.1%	±100	-40 to +125

Continued on the following page.

#### **Ceramic Resonators CERALOCK®** (Tight Frequency Tolerance)

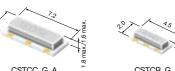
An ideal tight frequency tolerance is achieved for CAN-BUS. This product can be mounted with Pb free soldering (Sn-Ag-Cu).



Series	Frequency Range (MHz)  1 2 3 4 5 6 7 8 9 10 20 30 40 50 70 100	Temperature Stability (%)	Operating Temperature Range (°C)	
CSTCR_G15C	4.00±0.1%-7.99±0.1%			
CSTCE_G15C	8.00±0.1%-13.99±0.1%	±0.13	-40 to +125	
CSTCE_V13C	14.00±0.1%-24.00±0.1%			

#### **Ceramic Resonators CERALOCK®** (Standard Frequency Tolerance)

This product can be mounted with Pb free soldering (Sn-Ag-Cu).









Series	Frequency Range (MHz)  1 2 3 4 5 6 7 8 9 10 20 30 40 50 70 100	Temperature Stability (%)	Operating Temperature Range (°C)
CSTCC_G_A	2.00±0.5%-3.99±0.5%	±0.4 (15pF) -0.6/+0.3 (47pF)	
CSTCR_G_B	4.00±0.5%-7.99±0.5%	±0.15	-40 to +125
CSTCE_G_A	8.00±0.5%-13.99±0.5%	±0.2	-40 t0 +125
CSTCE_V_C	14.00±0.5%-24.00±0.5%	±0.15	

#### **Ceramic Substrates**

Powertrain Safety Infotair

# **Description** Low Temperature Co-fired Ceramic Functional Substrates

LFC® substrates provide high reliability under harsh conditions such as high temperatures and strong vibration.

·Application examples that utilize LFC® Substrates ABS, TCU, EPS \*Other RF Modules



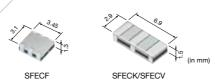
	Ceramic Composition	Bulk Density (g)	Flexural Strength (MPa)	Thermal Expansion Co-efficient	Dielectric Constant
Characteristics	CaO-Al <sub>2</sub> O <sub>3</sub> -SiO <sub>2</sub> -B <sub>2</sub> O <sub>3</sub> +Al <sub>2</sub> O <sub>3</sub>	2.9/cm <sup>3</sup>	270 min.	5.5×10 <sup>-6</sup> /°C	7.7 (1MHz)
Characteristics	Temperature Coefficient (TCC)	Dielectric Loss	Thermal Conductivity (W)	Insulation Resistance between Layers (Ω)	Breakdown Voltage (kV)
	110ppm/°C max.	6×10 <sup>-4</sup> (1MHz)/5×10 <sup>-3</sup> (10GHz)	2.5/m•K	10 <sup>10</sup> min.	5 (300μm) min.

#### **Products for Radio Communication**

Safety Comfort Infotainment

### **EXAMPLE 10.7MHz Chip Type**

Compact and lightweight filter for IF circuits adapting the piezoelectric function of ceramic.



		3dB Bandwidth (kHz)						
Series	Туре	D	Е	F	G	Н	J	K
		350	330	280	230	180	150	110
SFECF10M7□	Standard Type	•	•	•	•	•	_	-
SFECK10M7□	High-reliability Type	-	-	-	-	-	•	•
SFECV10M7□	Standard Type	-	-	-	-	-	•	•
SFECV15M0□	Standard Type	-	•	-	-	-	-	-

☐ is filled in with a letter denoting 3dB bandwidth.


#### **Discriminators**

Rotary Position Sensors

In combination with ICs, this type obtains stable demodulation characteristics in a wide bandwidth.



Recommended part number depends on IC specifications. Please contact us with the IC part number to be applied.



#### Sensors

Angle detection: feedback sensor for motor actuators, etc. Position detection: replaces limit switches Switching: replaces rotary switches Variable resistance: works as a low-profile, long-life variable resistor



Comfort Infotainme

Series	Total Resistance (kΩ)	Linearity (%)	Effective Electric Rotational Angle (°)	Operating Temperature Range (°C)	Rotational Life (Cycle)
SV01 Series	10	2	333.3	-40 to +85	1M
SV03 Series	10	2	333.3	-40 to +125	300k



#### **Sound Components**

Comfort Infotainme

#### Piezoelectric Sounders

Sound components to generate acknowledgment tone in instrumental panel, power slide door alarm, ultrasonic sonar operation alert and other alarm sounds.



Series	Туре	Features
PKLCS	SMD Type	Super-compact and low-profiled, workable with automatic mounting and reflow soldering
PKM_EPP(H)	Pin Type	General-purpose products, low frequency (2kHz) products and high sound pressure products are in the line-up
PKM13EPYH	Pin Type	Small and low-profiled, workable with automatic insertion

### **Products for Power Supply**

Comfort



#### Ionizer Modules Ionissimo® (High-concentration ion, compact design, ozone control)

Ionissimo® is an ionizer module with unprecedented compactness and high efficiency, capable of generating the largest amount of ions in the industry owing to Murata's own high-voltage technology and structural design. The ion generator is connected to the driving power supply for modularization and ease of incorporating into equipment.

#### ■ MHM Series

- Features · A large amount of ion will be created by original structure.
  - · Compact equipment may be designed due to small ionizer element and driving power supply.
  - $\cdot$  Ozone amounts may be optimized for specific applications by controlling the generation of ozone without changing the number of ions.



#### For Automotive/Various Product Catalogs



Chip Monolithic Ceramic Capacitors for Automotive

Cat.No.C03E



Radial Lead Type Monolithic Ceramic Capacitors

Cat.No.C49E



EMI Suppression Filters (for DC)/ **Chip Inductors for Automotive** 

Cat.No.C51E



Ceramic Resonators (CERALOCK®)

Cat.No.P16E



Low Temperature Co-fired Ceramics (LTCC) Multi-layer Module Boards Cat.No.N20E

# **Corporate Activities**

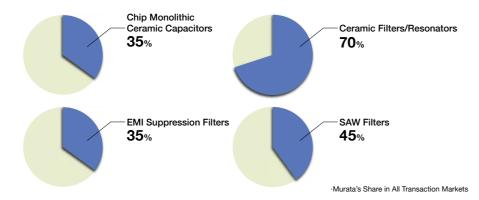
#### Value for Market

Providing a network to link the world, and solutions without borders.

Murata's electronic components are used throughout the world in fields ranging from home intelligent appliances to industrial electronics and car electronics. The production and supply of these components is supported by a global network consisting of production and sales offices in over a dozen countries. By this worldwide network, Murata is actively involved in a borderless and far-reaching effort to turn even more ideas into reality.

#### Murata's globally accepted electronic components

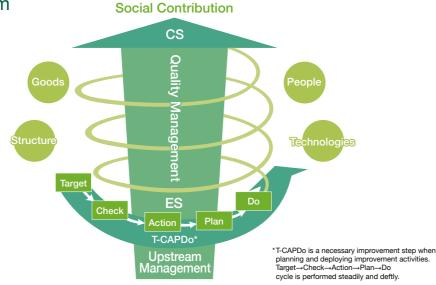
For all of its leading products, Murata maintains a market share that is one of the highest in the world. Murata's electronic components play an important role inside many types of devices around the world.



### »Quality Management System

Continuous Improvement of the Quality Management System.

Murata continuously improves the effectiveness and efficiency of the quality management system, with all functions at all levels improving continuously in synch with each other. All personnel ensure that the quality of their work improves in an upward spiral, and in this way we provide quality that satisfies our customers.



#### ISO9001 and ISO/TS16949

For a company with global business operations, it is important to meet a single global standard of product quality.

All Murata Group plants inside and outside Japan have received certification under the international quality management standard ISO9001. Of these plants, 14 supplying the automotive industry have also been certified as meeting the ISO/TS16949 quality management standard, a stricter international standard specific to the automotive industry.

#### Certified According to International Quality Management Standards

Plants/Subsidiaries	Registration Standard
Murata Manufacturing Co., Ltd., Yokaichi Plant	ISO9001 ISO/TS16949
Murata Manufacturing Co., Ltd., Yasu Plant	ISO9001
Fukui Murata Manufacturing Co., Ltd.	ISO9001 ISO/TS16949
Toyama Murata Manufacturing Co., Ltd.	ISO9001 ISO/TS16949
Kanazawa Murata Manufacturing Co., Ltd.	ISO9001
Himi Murata Manufacturing Co., Ltd.	ISO9001 ISO/TS16949
Hakui Murata Manufacturing Co., Ltd.	ISO9001 ISO/TS16949
Sabae Murata Manufacturing Co., Ltd.	ISO9001
Ogaki Murata Manufacturing Co., Ltd.	ISO9001 ISO/TS16949
Izumo Murata Manufacturing Co., Ltd.	ISO9001 ISO/TS16949
Iwami Murata Manufacturing Co., Ltd.	ISO9001 ISO/TS16949
Okayama Murata Manufacturing Co., Ltd.	ISO9001
Azumi Murata Manufacturing Co., Ltd.	ISO9001 ISO/TS16949
Tome Murata Manufacturing Co., Ltd.	ISO9001 ISO/TS16949
Komoro Murata Manufacturing Co., Ltd.	ISO9001
Komatsu Murata Manufacturing Co., Ltd.	ISO9001
Kanazu Murata Manufacturing Co., Ltd.	ISO9001

ng Co., Ltd.	ISO9001 ISO/TS16949	Wuxi Murata Electronics Co., Ltd.	ISO9001 IS
ng Co., Ltd.	ISO9001	Shenzhen Murata Technology Co.,Ltd.	ISO9001
ng Co., Ltd.	ISO9001 ISO/TS16949	Taiwan Murata Electronics Co., Ltd.	ISO9001
ng Co., Ltd.	ISO9001 ISO/TS16949	Murata Electronics (Malaysia) Sdn. Bhd.	ISO9001
ng Co., Ltd.	ISO9001 ISO/TS16949	Murata Electronics Europe B.V.	ISO9001
ring Co., Ltd.	ISO9001	Murata Electronics North America Inc.	ISO9001
ng Co., Ltd.	ISO9001 ISO/TS16949	Murata Electronics Oy	ISO9001 IS
ng Co., Ltd.	ISO9001 ISO/TS16949	Philippine Manufacturing Company of Murata INC.	ISO9001
ing Co., Ltd.	ISO9001		1000004
ing Co., Ltd.	ISO9001	Murata Power Solutions Inc.	ISO9001
ing Co., Ltd.	1909001		

Wakura Murata Manufacturing Co., Ltd. ISO9001

ISO9001

ISO9001

ISO9001

ISO9001 ISO/TS16949

ISO9001 ISO/TS16949

Asuwa Murata Manufacturing Co., Ltd.

Anamizu Murata Manufacturing Co., Ltd.

Murata Electronics Singapore (Pte.) Ltd.

Murata Electronics (Thailand), Ltd.

Tokyo Denpa Co., Ltd.

For further details, please visit the following website: http://www.murata.com/corporate/csr/social/customer/status.html

#### **Environment**

Continuing Our Quest for Harmony with the Environment

- In All Our Corporate Activities, Including Development, Design and Production -

We assess the impact of our products on the environment from the development and design stages, to ensure that every product we offer our customers takes the environment into consideration. We classify products that go even further towards contributing to reduced environmental impact as "Eco-friendly Products" and we are working to create a wider range of these products.

#### **Eco-products Eco-products Standards Eco-products** Selection by Murata of products that display a high level of environmental consideration through miniaturization. low power use, etc. **Product Assessment** Management of chemical substances with environmental impact lization of Produc Conservation of resources Conservation of energy Reduction of waste products Green procurement Development/Design Customer demands Laws and regulations **Environmental Management** Acquisition of ISO14001 certification Chip Monolithic Ceramic Capacitors LLL153C70E105ME21 LLL153C80G105ME21 LLL153R60J05ME20

#### Global Multi-site

ISO14001 Certification

Murata had acquired ISO14001 certification for all its production plants in Japan and overseas, and all non-manufacturing sites in Japan (Murata Head Office, Tokyo branch and sales offices) by the end of fiscal 2006. We had concentrated on integrating systems, and in March 2007, we completed switching individual certification of the 34 domestic Group business sites to ISO14001 multi-site certification. Since then, we have implemented an integrated environmental management system from design and development to production and sales, and also applied improvements that proved successful in one plant or office to other plants or offices, so as to improve the environmental performance of the entire Murata Group.

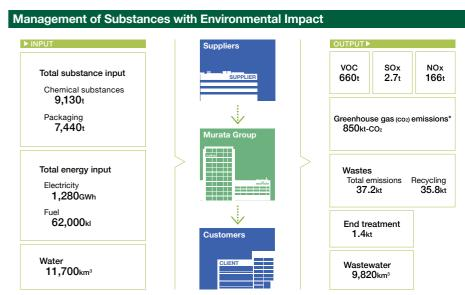
In March 2010, we integrated the environmental management systems of all our domestic business sites and overseas production plants. By building a global environmental management system, we have further enhanced our governance as a Group, and enabled the implementation of more efficient and highly effective environmental activities.

In addition, while we previously conducted the PDCA cycle on an individual business site basis, since 2012 we have been conducting the cycle on the basis of management units consisting of multiple business sites. In fiscal 2013, we included Komoro Murata Manufacturing Co., Ltd., and PHILIPPINE MANUFACTURING CO. OF MURATA, INC., in the scope of our multi-site certification. As a result, the scope of the certification now includes all of our domestic business sites as well as our sites in China and the Philippines.

ISO 14001 Certification Status: http://www.murata.com/en-eu/about/csr/certification/iso14001

The materials that make up Murata products contain many chemical substances, and Murata is therefore working to reduce the volume of these substances used through strict and proper management.

Although the electronic components manufactured by Murata are small, the types of chemical substances used during production are numerous and their volume, as well as that of energy used, is not small. We therefore prioritize the reduction of emissions of CO<sub>2</sub> and chemical substances used in production into the atmosphere or water.



Beginning this fiscal year, GHG Protocol (2005) coefficients for each country are used for CO<sub>2</sub> emission

The shown data in this chart is the data gained from April, 2013 in March, 2014.

# Global Locations

For details please visit www.murata.com



#### **Note**

#### 1 Export Control

#### For customers outside Japan:

No Murata products should be used or sold, through any channels, for use in the design, development, production, utilization, maintenance or operation of, or otherwise contribution to (1) any weapons (Weapons of Mass Destruction [nuclear, chemical or biological weapons or missiles] or conventional weapons) or (2) goods or systems specially designed or intended for military end-use or utilization by military end-users.

#### For customers in Japan:

For products which are controlled items subject to the "Foreign Exchange and Foreign Trade Law" of Japan, the export license specified by the law is required for export.

- 2 Please contact our sales representatives or product engineers before using the products in this catalog for the applications listed below, which require especially high reliability for the prevention of defects which might directly damage a third party's life, body or property, or when one of our products is intended for use in applications other than those specified in this catalog.
  - Aircraft equipment
  - Aerospace equipment
  - 3 Undersea equipment
  - Power plant equipment
  - Medical equipment
  - (6) Transportation equipment (vehicles, trains, ships, etc.)
  - 7) Traffic signal equipment
  - (3) Disaster prevention / crime prevention equipment
  - Data-processing equipment
  - Application of similar complexity and/or reliability requirements to the applications listed above

- 3 Product specifications in this catalog are as of September 2014. They are subject to change or our products in it may be discontinued without advance notice. Please check with our sales representatives or product engineers before ordering. If there are any questions, please contact our sales representatives or product engineers.
- 4 Please read rating and \(\Delta\)CAUTION (for storage, operating, rating, soldering, mounting and handling) in this catalog to prevent smoking and/or burning, etc.
- 5 This catalog has only typical specifications.
  Therefore, please approve our product
  specifications or transact the approval sheet
  for product specifications before ordering.
- Please note that unless otherwise specified, we shall assume no responsibility whatsoever for any conflict or dispute that may occur in connection with the effect of our and/or a third party's intellectual property rights and other related rights in consideration of your use of our products and/or information described or contained in our catalogs. In this connection, no representation shall be made to the effect that any third parties are authorized to use the rights mentioned above under licenses without our consent.
- 7 No ozone depleting substances (ODS) under the Montreal Protocol are used in our manufacturing process.

Murata Manufacturing Co., Ltd.

www.murata.com

