

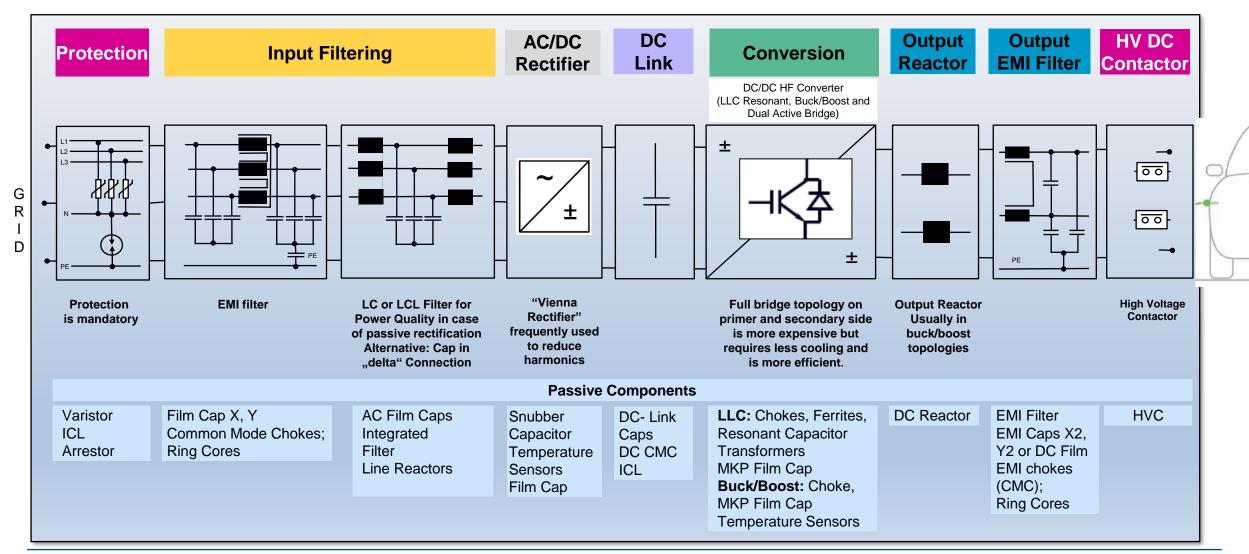


# **Application Guide - EV Fast Charging**

TDK Electronics AG ISD I&HA Munich, Germany November 2020

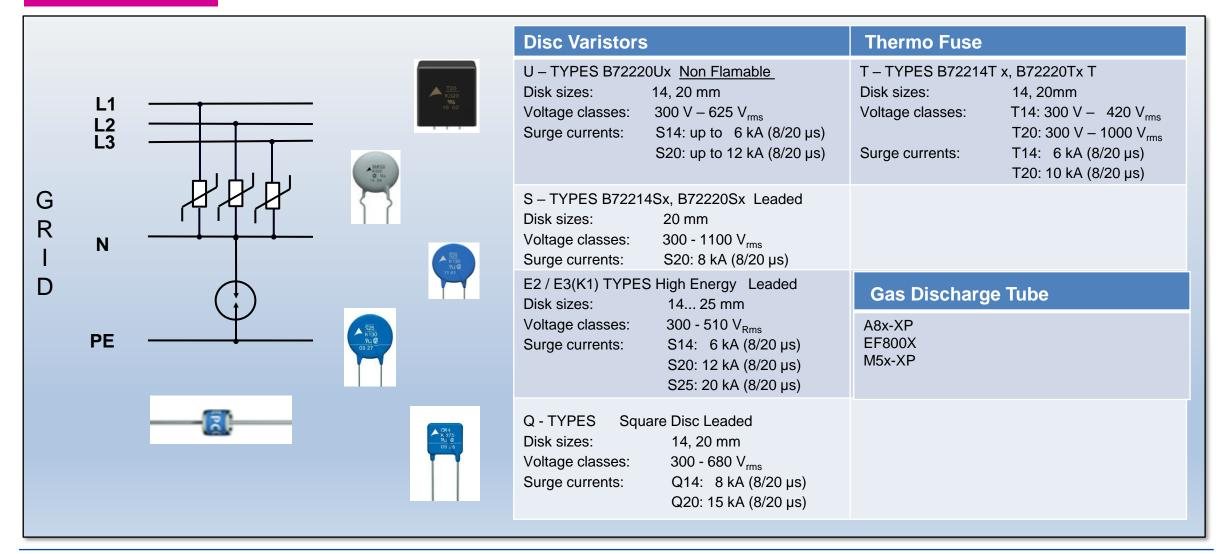


# Typical block diagram of 3 phase DC Fast Charger

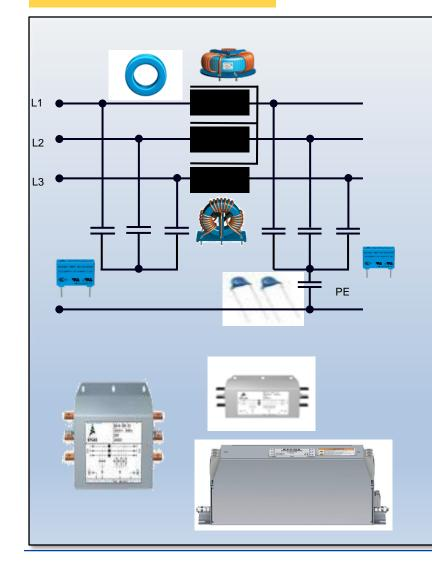




# **Protection**







### **EMI Discrete Components**

#### X2 - Capacitors series

B3292xC/D 305 VAC / 10 nF ... 30 μF B3292xH/J 305 VAC / 10 nF ... 15 μF 350 VAC / 470 nF ... 20 μF

B3292xA/B4 "industrial grade"

#### **Y2 – Capacitor series**

B3202x 300VAC / 1.0 nF ... 1.0 μF) 350VAC / 4.7nF ... 1.2 μF) B3203#A/B4

#### Ring and other Ferrite Cores e.g. CMC 3 - Phase Ring Core Choke

e.g. B82746/7S\* Vr up to 600VAC, Ir up to 100 A

### **EMI Filter integrated solutions**

#### 2 line Filter SiFi for control board B84111F series

B84112G series

B84113H series

#### 3 line Filter for high current

B84143A\*R107 series

B84243A\* series

B84143B\*S020/S021

B84143B\*S080/S081

#### 4 line Filter

B84144\* series

#### LeaXield

B84233A1500R000 Active leakage current filter



# **3-Phase Ring Core Choke for current compensation**











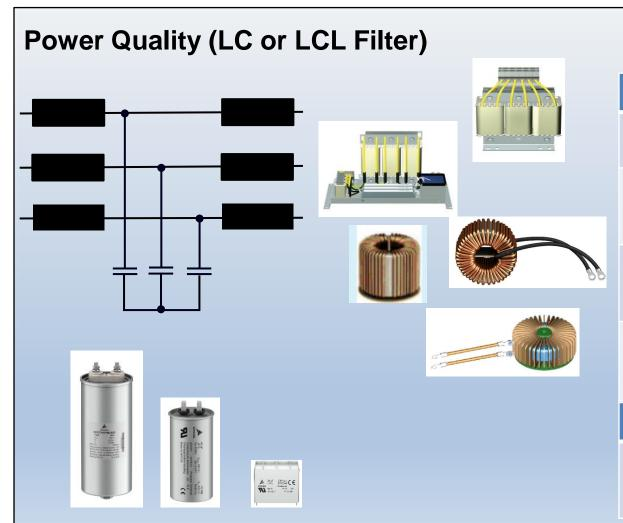
### **Features:**

- Horizontal and Vertical Ring Core Designs
- Rated Voltage V<sub>r</sub> up to 600 V<sub>AC</sub>
- Rated Currents I<sub>r</sub> up to 65 A
- UL Electrical Insulation System Class 155 (F)
- High resonance frequency
- High rated current and rated temperature
- Suitable for wave soldering

## **Standard product range:**

- Large portfolio of standard triple and quad chokes available at our distribution partners
- Range: I<sub>r</sub> 8 ... 35 A; L<sub>r</sub> 0.35 ... 6.2 mH





### **Chokes & Reactors**

**Line Reactor** for central topology Up to 900 A / 520 VAC

LCL Filter for central topology
B84143G/Q\*R/S405 16 A to 400 A for active front end
(THDi < 5%) or uncontrolled rectifier (Modifications possible)

AC Reactor Choke for modular topology Power ratings up to 10kW (per phase) Inductance >3 mH, >1 mH @ 50 A

#### Flat wire ring core choke

Alloy powder core R103; 260 μH nominal inductance 60 A rated current at 70°C; 6.6 mΩ DC resistance

## **AC Filter Capacitor**

B32354S\* B3237\* B33331V\*



Conversion

Input Filter

**Output Filter** 

### **Ferrit Cores**

## Cores <u>with</u> gap Big PM, PQ and E cores



**PM DG cores** 50 - 114



**PQ DG cores** 40 – 50



**E DG cores** 42 – 100

# Cores without gap Big PM, PQ and E cores



**PM cores** 50 - 114



**PQ cores** 40 – 50



**E coes** 42 – 100

# Coated and uncoated ring cores

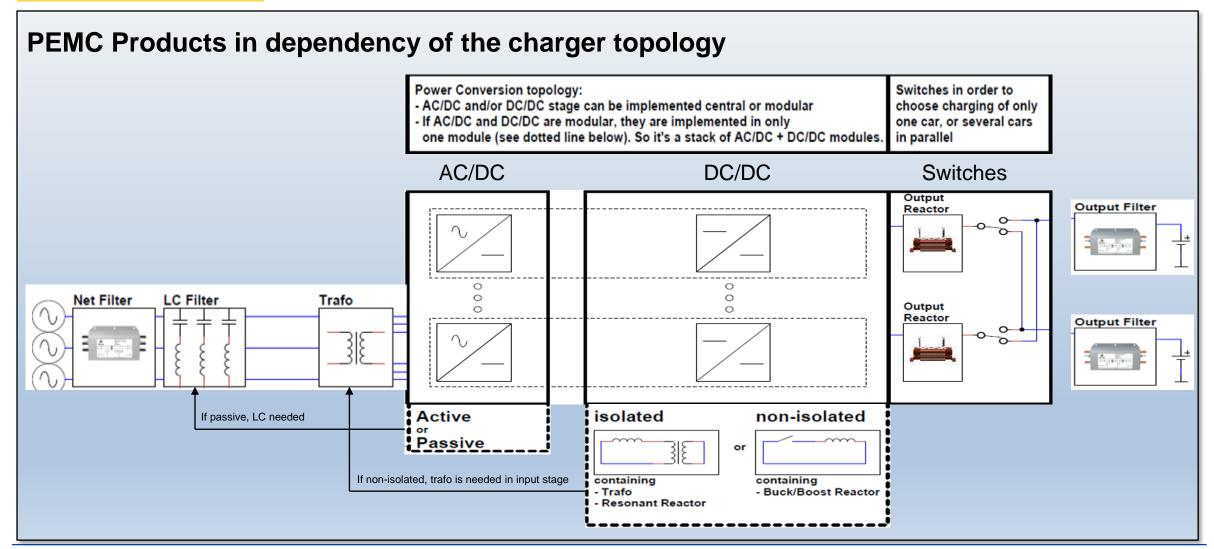


**Ring cores** R 20 – R 202



**Ring cores** R 20 – R 140





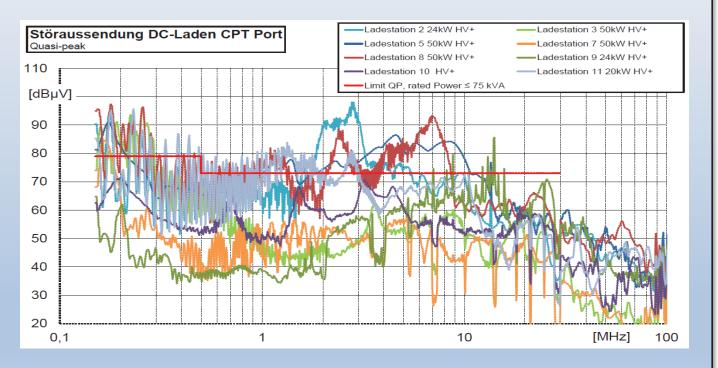


## **EMC Standard for Charging Stations**

IEC 61851/21/2 Norm is about to become a harmonized standard. It is defining limits for the DC side of charging stations for the first time. Furthermore the total capacitance to ground is limited to  $1\mu F$ 

#### **Consequences:**


- Possible need to redesign charging stations to achieve the new DC limits.
- Demand for support by an EMC laboratory for detailed measurement and elaboration of EMC solution.





## **EMC Laboratory in Regensburg, Germany**

- High Experience Level in measurement of DC Fast Charging stations
- Accredited test laboratory for industrial and household appliances, automotive
- Full customer EMC support:
   From pre-compliance investigations to declaration of conformity
- Semi-anechoic chamber for radiated emission testing,
   2 shielded cabins for conducted emissions
- Measurement service on customers premises for bulky or otherwise special EUTs





# **DC Link**

### DC Link ALU or FILM Cap





### **Power Film Capacitors**

**B2562\*,** 40 -4 000  $\mu$ F / 700 - 3000 VDC, High current capability, UL certified, customized types also available, Diameter: 75, 85,116 and 136mm

**B2563\***, 40  $\mu$ F - 600 uF / 500-1500 VDC Low LSI (<20 nH) **Ultra Low LSI** upon request

B2568\* & B3269\*





### Aluminum Capacitor (max. values)

**Snap In:** 105°C / 8000 h, 600 V

**Screw terminal:** 105°C / 15000 h, 600 V

**4/5 PIN:** 105°C / 10000 h, 500 V

### **MKP Film Capacitors**

**B3277x** High Density 1.50 – 480 µF / 450 VDC – 1300 VDC

**B3267x** High Power 0.47 – 270 μF / 450 VDC – 1050 VDC

**B3277xH** Humidity 1.50 – 120 μF / 450 VDC – 1300 VDC (THB 60°C/95% RH V<sub>rated</sub> 1000 h)

**B3277xP** High Temp. 1 – 50 μF / 630 – 840 VDC, up to125°C



# **DC Link**

### **DC Reactors and Inrush Current Limiter**







For power ratings up to 10 kW (per phase) Inductance >3 mH

>1 mH @ 50 A

For power ratings > 10 kW (per phase)





### **Inrush current Limiter PTC**

#### B5921\*J\*

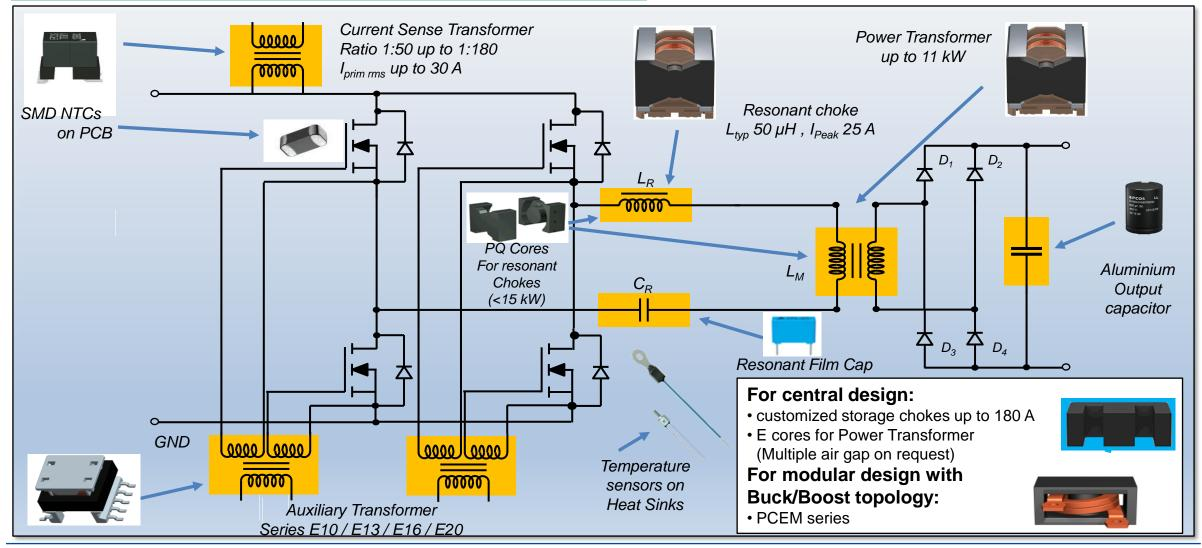
- Max. DC Link voltage: 800V DC
- Max. Rated Voltage: 560V AC
- Rated Resistance: 100 ohm
- Max. Thermal Capacity: 2.3 J/K

#### B597\*\*C\* / B59451C\* / B59412C\*

- Max. DC Link voltage: 800V DC
- Max. Rated Voltage: 560V AC
- Rated Resistance: 1100 ohm
- Max. Thermal Capacity: 2.1 J/K



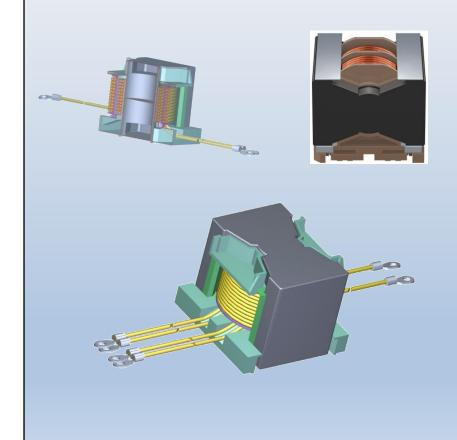
# DC/DC Converter with LLC Resonant Topology





# DC/DC Converter with LLC Resonant Topology

# **PQ** platform



Transformers	Resonance Chokes
Output Power: 3.6 kW to 7.4 kW	<ul> <li>ZVS - full bridge:     L<sub>typ</sub> 3 - 5 μH, I<sub>Peak</sub> 25 A</li> <li>LLC - topology:     L<sub>typ</sub> 50 μH, I<sub>Peak</sub> 25 A</li> </ul>

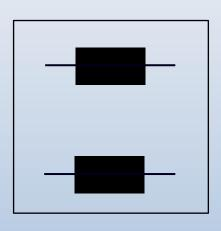
Common Features:

- PQ design
- PTH Pin through hole and cable shoe
- Operating Temperature: -40°C to +150°C
- Frequency typ. 100 kHz
- Creepage and clearance distances according
- IEC 60664 and IEC 61558 (U<sub>op</sub> 500V; PU2; CTI3)
- AEC-Q200 qualified



# **Output Reactor**

### For smoothing of the inverter output current







### **DC Reactor Coils**

#### For modular topology:

- Power ratings up to 10 kW
- Inductance > 3 mH
- Inductance > 1 mH @ 50 A
- Single and double chokes
- UL Electrical Insulation System (Class F) applicable
- Optimized to withstand high peak voltage across winding
- Individually optimized power loss and EMC behavior

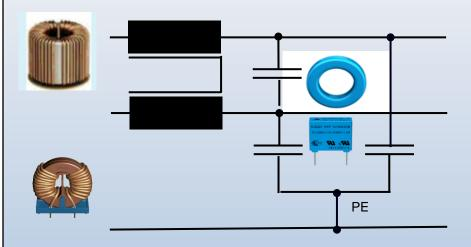
#### For central topology:

Customized DC reactor up to 2000 A



# **Output EMI Filter**

### **Discrete and integrated Solutions**





### **EMI Filter solution**

#### **Discrete DC filter solutions:**

- EMI X and Y capacitors
   X2: B3292xH/J series and B3292xA/B4 350 VAC)
  - Y2: B3202x series 0,001 ... 1  $\mu$ F, 300 VAC B3203x series 0,0047 ... 1.2  $\mu$ F, 350 VAC alternatively DC Film capacitors can be used
- DC EMI Filter Chokes
   CMC with ferrites cores: B82726/7S\*
   Vertical ring core designs R36, R42, R50
   V<sub>r</sub> 1000 VDC, I<sub>r</sub> up to 50 A
   UL Electrical Insulation System Class 155 (F)
- Ring Cores

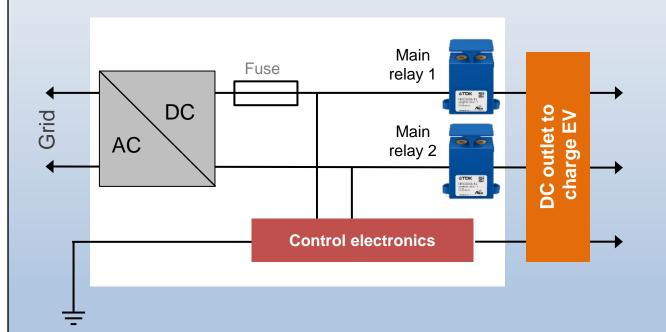
#### **Integrated DC filter solutions:**

- B84142A/C/J\*S081
- Up to 1600 A and 1500 VDC
- Low leakage current types available



# Contactor

# **High-voltage Contactor - Application**







### **HVC2.5** series

- For DC Fast Charging Stations
- Up to 500 ADC and 1200 VDC
- Contactless auxiliary contact
- Single coil or dual coil
- Bipolar design available

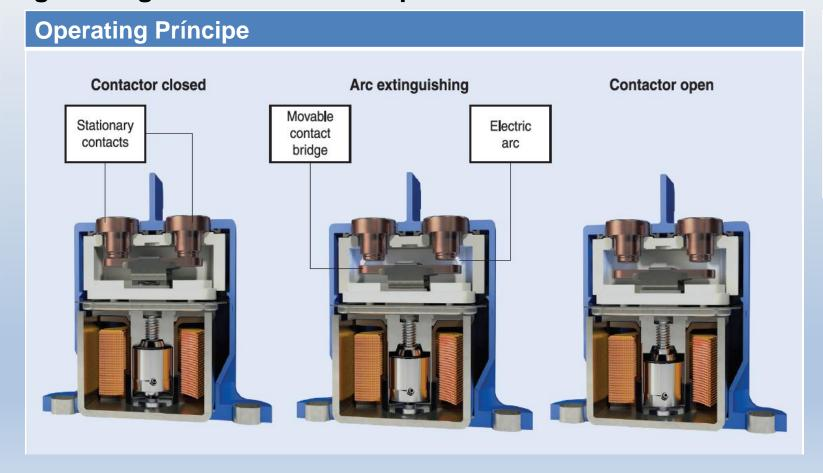
### **HVC4.3** series

- For DC Chargers up to 50 kW
- Up to 250 ADC and 750 VDC
- Up to 150 ADC and 1000 VDC
- Bipolar design
- 30 % smaller,30 % lighter than HVC2.5



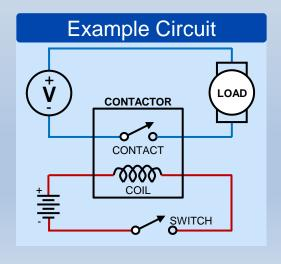
# **Contactor**

# **High-voltage Contactor - Principle**



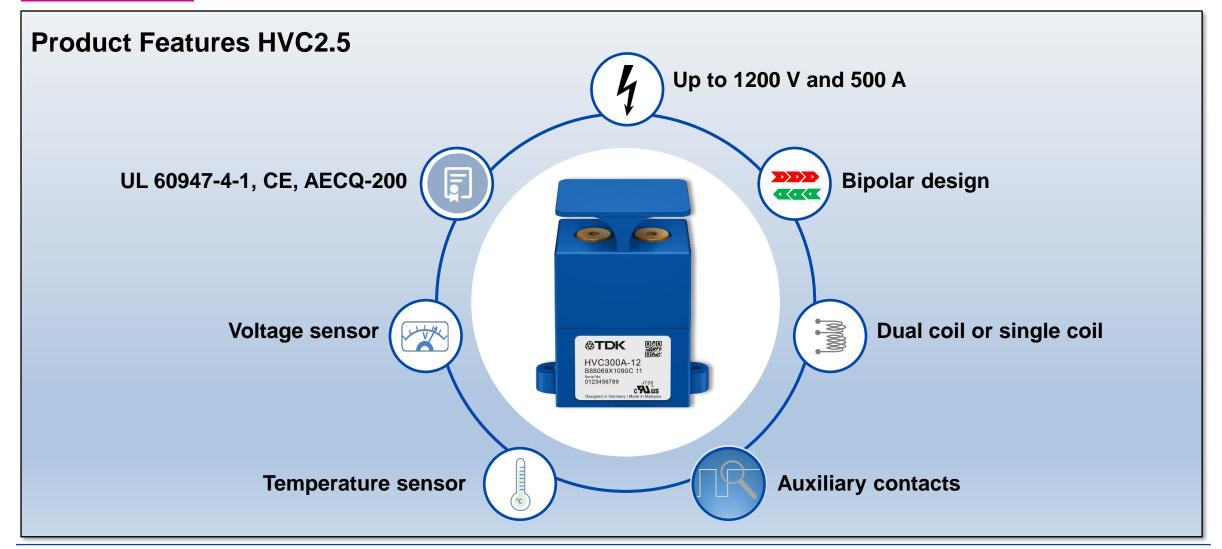
# Technology

- Ceramic arc chamber
- Magnets on the side of ceramic chamber
- Hydrogen gas-mixture to cool and extinguish electric arc





# **Contactor**





www.tdk-electronics.tdk.com